



WELCOME TO OUR LATEST COLLECTION OF 1, 2 AND 3 BEDROOM HOMES, LOCATED IN THE LONDON BOROUGH OF ENFIELD

CONTENTS

| INTRODUCTION | 2 |
|--------------------|----|
| LOCATION | 4 |
| TRAVEL CONNECTIONS | 6 |
| THE PLANS | 14 |
| CUSTOMER CARE | 40 |
| OUR PORTFOLIO | 42 |
| CONTACTS AND MAP | 46 |







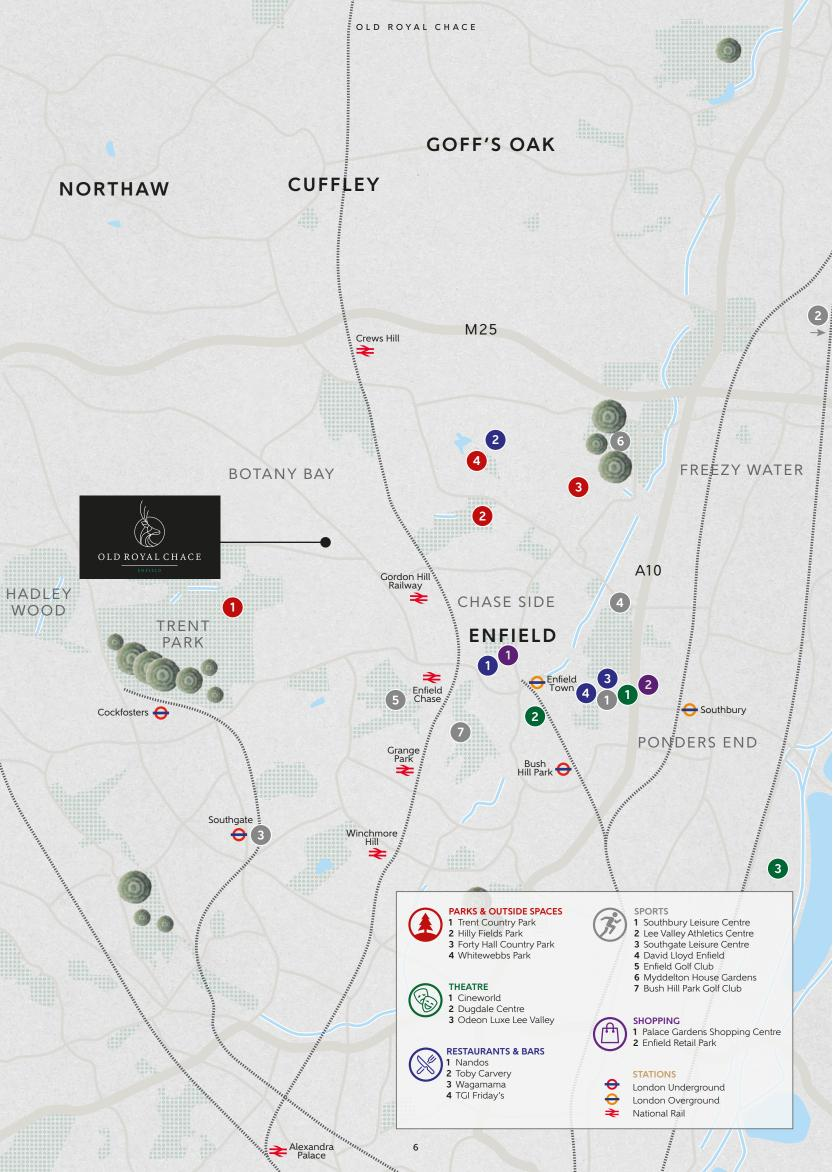


Located on the edge of Enfield town, with easy rail access to central London yet surrounded by open countryside, Old Royal Chace is a desirable collection of 1 and 2 bedroom apartments and 2 and 3 bedroom houses that offers the perfect mix. This location, combined with well-regarded local schools and an array of amenities plus parking to all homes, creates a fantastic base for families, first-time buyers and commuting professionals.



3





PERFECTLY PLACED AND WELL-CONNECTED

EXCELLENT LINKS TO THE CITY, ACROSS THE COUNTRY AND AROUND THE GLOBE

Old Royal Chace is situated just off the renowned Ridgeway (A1005), which puts Enfield town centre a seven-minute drive south east and the M25 six-minutes north. When you also consider that Gordon Hill Station is just a seven-minute cycle ride away, a home here puts everything within reach.








ON YOUR DOORSTEP

A BUSTLING TOWN THAT ENSURES YOU'RE NEVER SHORT OF THINGS TO DO

Enfield's thriving town centre provides a great selection of amenities. Shopping includes many high-street favourites, along with a choice of major supermarkets. You'll also find all the essentials such as banks, pharmacies, opticians, a dentist and a doctors' surgery. Alternatively, the historic local market takes place Thursday to Saturday and offers everything from fresh produce to fashion, jewellery and handmade gifts. There's also a food court which makes a delicious alternative to the many local independent cafés. Dining and drinking options are also in abundance, with a choice of pubs, bars and eateries that can cater for most tastes and make for a great night out.











great selection of cafés to refuel on a day's shopping.





PARK LIFE

FIND THE PERFECT BALANCE BETWEEN CITY AND COUNTRY LIFE WITH A HUGE CHOICE OF LEISURE ACTIVITIES CLOSE BY, PERFECT FOR FAMILY FUN, RELAXING OR A WORKOUT Enfield is renowned for its abundance of parks and open spaces, each one offering a beautiful green break from the concrete of the city. There are also plenty of ways to keep fit within reach of Old Royal Chace, from sports pitches to swimming pools, making it the perfect choice for those seeking a better quality of life.

OLD ROYAL CHACE



CREWS HILL GOLF CLUB EN2 8AZ

5 mins by car


One of the top 10 golf courses in Middlesex founded in 1920 offers a real challenge for every level of golf.



GO APE, COCKFOSTERS EN4 0DZ

a 7 minutes by car

Explore the forest canopy via a treetop rope course and the longest zip wire in London.



TRENT COUNTRY PARK EN4 0JY

⊕ 8 minutes by car

With over 400 acres this enchanting country park is a popular destination for jogging, cycling, walking or just chilling out.



DAVID LLOYD ENFIELD EN1 4LF

(a) 10 minutes by car

With state-of-the-art gym facilities, indoor and outdoor pools, spa, and sports courts, David Lloyd prides itself on providing first-class fitness.



FORTY HALL ESTATE EN2 9HA

(a) 11 minutes by car

The 273 acre Grade II listed estate with a lake, fishing ponds and walled garden and incredible wildlife offers something to enjoy all year round.



PARADISE WILDLIFE PARK EN10 7QA

21 minutes by car

Home to over 800 animals including penguins, pandas and tigers, plus an animatronic dinosaur adventure trail set in acres of natural woodland.

Travel times taken from google maps.

YAL CHACE OLD ROYAL CHACE











PRESCHOOL & NURSERY

| Nursery on the Hill | ₩ 5 MINS |
|--------------------------------------|-----------|
| Cedar Park Day Nursery | ★ 8 MINS |
| Carol Jane Montessori Nursery School | £ 10 MINS |

PRIMARY & SECONDARY EDUCATION

| St Michael's CE Primary School | ₽ | 4 MINS |
|--------------------------------|----------------------|---------|
| Chase Side Primary School | \rightleftharpoons | 5 MINS |
| Wren Academy Enfield | ૾ૼ | 5 MINS |
| Enfield Grammar School | \blacksquare | 9 MINIS |

INDEPENDENT SCHOOLS

| St John's School | ₩ 4 MINS |
|--------------------------------|-----------|
| Grange Park Prep School | ₽ 9 MINS |
| Mount House School | ₽ 9 MINS |
| Vita Et Pax Preparatory School | ₽ 10 MINS |

HIGHER EDUCATION

| Capel Manor College | ₽ 10 MINS |
|------------------------------------------------------|---------------------------------------------------------------------------------------------------------------------------------------------------------------------------------------------------------------------------------------------------------------------------------------------------------------------------------------------------------------------------------------------------------------------------------------------------------------------------------------------------------------------------------------------------------------------------------------------------------------------------------------------------------------------------------------------------------------------------------------------------------------------------------------------------------------------------------------------------------------------------------------------------------------------------------------------------------------------------------------------------------------------------------------------------------------------------------------------------------------------------------------------------------------------------------------------------------------------------------------------------------------------------------------------------------------------------------------------------------------------------------------------------------------------------------------------------------------------------------------------------------------------------------------------------------------------------------------------------------------------------------------------------------------------------------------------------------------------------------------------------------------------------------------------------------------------------------------------------------------------------------------------------------------------------------------------------------------------------------------------------------------------------------------------------------------------------------------------------------------|
| The College of Haringey, Enfield & North East London | 🖨 12 MINS |
| Barnet & Southgate College (Wood Street campus) | Image: A section of the control of |

UNIVERSITIES

| ONIVERSITIES | |
|-------------------------------|------------------|
| University of Hertfordshire | 😝 21 MINS |
| University College London | ₽ 39 MINS |
| SOAS University of London | ₽ 45 MINS |
| University of the Arts London | 🖨 45 MINS |
| Imperial College London | ₽ 46 MINS |
| London School of Economics | ₽ 50 MINS |
| King's College London | ₽ 55 MINS |

13

Sika Way

∢|||||

Existing Residential Area

63

sunrise

Proposed Signature Care Home

Petworth Court

Antler Way

Roe Court 1 - 15

Private Terrace

35 36

34

Private Terrace

Private Terrace

37

38

39 40





30

31 32

33

The Ridgeway

Existing

Residential

Area

Open fields

Signature Care home



Roe Court

Ground Floor

PLOT 1 THE ULU*

3.900m x 3.100m 12'9" x 10'2" Living/Dining Room 5.275m x 3.250m 17'3" x 10'8" Bedroom 1 4.400m x 3.100m 14'4" x 10'2" Bedroom 2 3.750m x 2.400m 12'3" x 7'10" Total area 70.71 sq.m. 761 sq.ft.

PLOT 2 THE PUCELLA*

Kitchen/Living/

6.700m x 4.850m 21'11" x 15'10" Dining Room Bedroom 4.550m x 3.000m 14'11" x 9'10" Total area 63.57 sq.m. 684 sq.ft.

PLOT 3 THE TRIPOD

2.750m x 2.250m 9'0" x 7'4" Kitchen Living/Dining Room 6.325m x 2.725m 20'8" x 8'11" Bedroom 1 4.350m x 2.750m 14'3" x 9'0" 4.350m x 2.450m 14'3" x 8'0" Bedroom 2 70.77 sq.m. Total area 762 sq.ft.

PLOT 4 THE BOBBIN

Kitchen/Living/

Dining Room 7.200m x 3.550m 23'6" x 11'8" 3.700m x 3.525m 12'1" x 11'6" Bedroom 1 Bedroom 2 4.175m x 2.800m 13'8" x 9'2" Total area 70.90 sq.m. 763 sq.ft.

*NB These apartments provide reasonable provisions for accessibility and usability, incorporating features suitable for older people, those with reduced mobility and



Some items shown in this key may be subject to change, and positions could vary from those indicated on this floorplan. Please refer to Sales Advisor for details of your selected plot. External finishes, landscaping and configuration may vary from plot to plot. Please refer to Sales Advisor for further details. All dimensions are approximate and should not be used for carpet sizes, appliance spaces or furniture. Furniture not to scale and all positions are indicative. Kitchen layouts are subject to change. We operate a policy of continuous improvement and individual features such as kitchen and bathroom layouts, doors, windows, garages and elevational treatments may vary from time to time. Consequently these particulars should be treated as general guidance only and do not constitute a contract, part of a contract or a warranty.

18







KEY

1 Bedroom
2 Bedroom

- W Fitted Wardrobe WS Wardrobe Space
- CS Cycle Store
- BS Bin Store
- Indicates where dimensions are taken from

Roe Court

Second Floor

PLOT 11 THE CANTHOOK

Kitchen 2.750m x 2.250m 9'0" x 7'4" Living/Dining Room 6.325m x 2.725m 20'8" x 8'11" 4.350m x 2.750m 14'3" x 9'0" Bedroom 1 Bedroom 2 4.350m x 2.450m 14'3" x 8'0" Total area 70.77 sq.m. 762 sq.ft.

PLOT 12 THE BOBBIN

Kitchen/Living/

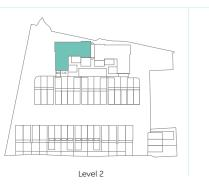
Dining Room 7.200m x 3.550m 23'6" x 11'8" 3.700m x 3.525m 12'1" x 11'6" Bedroom 1 4.175m x 2.800m 13'8" x 9'2" Bedroom 2 Total area 70.90 sq.m. 763 sq.ft.



Some items shown in this key may be subject to change, and positions could vary from those indicated on this floorplan. Please refer to Sales Advisor for details of your selected plot. External finishes, landscaping and configuration may vary from plot to plot. Please refer to Sales Advisor for further details. All dimensions are approximate and should not be used for carpet sizes, appliance spaces or furniture. Furniture not to scale and all positions are indicative. Kitchen layouts are subject to **change.** We operate a policy of continuous improvement and individual features such as kitchen and bathroom layouts, doors, windows, garages and elevational treatments may vary from time to time. Consequently these particulars should be treated as general guidance only and do not constitute a contract, part of a contract or a warranty.







2 Bedroom
Affordable Homes

W Fitted Wardrobe WS Wardrobe Space

CS Cycle Store

BS Bin Store
Indicates where dimensions are taken from

Roe Court

Third Floor

PLOT 14 THE CALIPER

Kitchen 2.725m x 2.275m 8'11" x 7'6" Living/Dining Room 6.300m x 3.125m 20'7" x 10'3" 4.850m x 2.900m 15'11" x 9'6" Bedroom Total area 54.63 sq.m. 588 sq.ft.

PLOT 15 THE VELLUM

Kitchen 2.500m x 2.250m 8'2" x 7'4" Living/Dining Room 4.200m x 3.400m 13'9" x 11'2" Bedroom 3.525m x 3.075m 11'6" x 10'0" Total area 50.88 sq.m. 548 sq.ft.



Located on the top floor, these loft style apartments have reduced headroom where indicated by the parallel dashed lines. In certain locations this can reduce to as low as 1.400m in height from finished floor level.

Some items shown in this key may be subject to change, and positions could vary from those indicated on this floorplan. Please refer to Sales Advisor for details of your selected plot. External finishes, landscaping and configuration may vary from plot to plot. Please refer to Sales Advisor for further details. All dimensions are approximate and should not be used for carpet sizes, appliance spaces or furniture. Furniture not to scale and all positions are indicative. Kitchen layouts are subject to **change.** We operate a policy of continuous improvement and individual features such as kitchen and bathroom layouts, doors, windows, garages and elevational treatments may vary from time to time. Consequently these particulars should be treated as general guidance only and do not constitute a contract, part of a contract or a warranty.







KEY

- ☐ 1 Bedroom ☐ Affordable Homes
- W Fitted Wardrobe WS Wardrobe Space
- CS Cycle Store
- BS Bin Store
 Indicates where dimensions
- are taken from

 [RW] Roof Window
 ---- Reduced Head Height

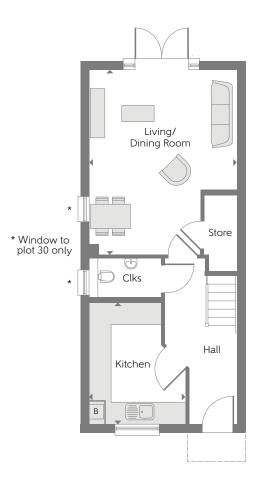


THE COINER

OLD ROYAL CHACE

TWO BEDROOM HOME PLOTS 30-32 & 62-64





Bedroom 2 * Window to plot 30 only Bedroom 1

Ground Floor

First Floor

Clks - Cloakroom W - Fitted Wardrobe WS - Wardrobe Space (suggestion only, wardrobe not included) B - Boiler

Furniture arrangements are for illustrative purposes only. Items are not included, nor to scale.

The items shown in this key may be subject to change, and positions could vary from those indicated on this floorplan. Please refer to Sales Advisor for details of your selected plot. Computer generated image shown. External finishes, landscaping and configuration may vary from plot to plot. Please refer to Sales Advisor for further details. All dimensions are approximate and should not be used for carpet sizes, appliance spaces or furniture. We operate a policy of continuous improvement and individual features such as kitchen and bathroom layouts, doors, windows, garages and elevational treatments may vary from time to time. Consequently these particulars should be treated as general guidance only and do not constitute a contract, part of a contract or a warranty.



GROUND FLOOR

Kitchen 3.400m x 2.687m 11'2" x 8'10" Bedroom 1 4.130m x 3.146m Living/Dining Room 5.160m x 4.070m 16'11" x 13'4" Bedroom 2

Total Area 79.94 sq.m. 860 sq.ft. **FIRST FLOOR**

4.130m x 2.880m

13'7" x 10'4" 13'7" x 9'5"

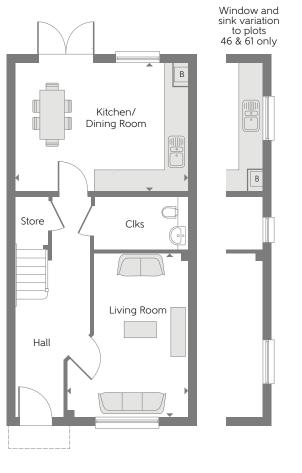
2 8

THE HARPER

OLD ROYAL CHACE

THREE BEDROOM HOME PLOTS 46-49 & 58-61





Bedroom 2

Window to plots 46 & 61 only

Store

Bedroom 1

En Suite

Ground Floor

First Floor

Clks - Cloakroom W - Fitted Wardrobe WS - Wardrobe Space (suggestion only, wardrobe not included) B - Boiler

$Furniture\ arrangements\ are\ for\ illustrative\ purposes\ only.\ Items\ are\ not\ included,\ nor\ to\ scale.$

The items shown in this key may be subject to change, and positions could vary from those indicated on this floorplan. Please refer to Sales Advisor for details of your selected plot. Computer generated image shown. External finishes, landscaping and configuration may vary from plot to plot. Please refer to Sales Advisor for further details. All dimensions are approximate and should not be used for carpet sizes, appliance spaces or furniture. We operate a policy of continuous improvement and individual features such as kitchen and bathroom layouts, doors, windows, garages and elevational treatments may vary from time to time. Consequently these particulars should be treated as general guidance only and do not constitute a contract, part of a contract or a warranty.



GROUND FLOOR

 Kitchen/Dining Room
 4.788m x 3.550m
 15'9" x 11'8"

 Living Room
 4.547m x 3.357m
 14'11" x 11'0"

Total Area 93.82 sq.m. 1010 sq.ft.

FIRST FLOOR

 Bedroom 1
 3.500m x 3.678m
 11'6" x 12'1"

 Bedroom 2
 3.712m x 2.650m
 12'2" x 8'8"

 Bedroom 3
 3.612m x 2.050m
 11'10" x 6'9"

THE WALKER

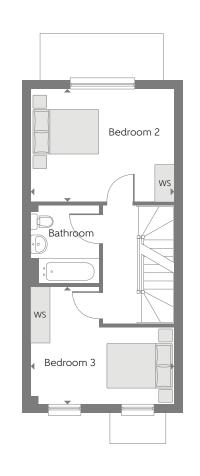
OLD ROYAL CHACE

THREE BEDROOM HOME PLOTS 50-57



3 2







Ground Floor

First Floor

Second Floor

The second floor has reduced headroom where indicated by the dashed lines. In certain locations this can reduce to as low as 1.4m in height from finished floor level.

Clks - Cloakroom W - Fitted Wardrobe WS - Wardrobe Space (suggestion only, wardrobe not included) B - Boiler ---- - Reduced Head Height

Furniture arrangements are for illustrative purposes only. Items are not included, nor to scale.

The items shown in this key may be subject to change, and positions could vary from those indicated on this floorplan. Please refer to Sales Advisor for details of your selected plot. Computer generated image shown. External finishes, landscaping and configuration may vary from plot to plot. Please refer to Sales Advisor for further details. All dimensions are approximate and should not be used for carpet sizes, appliance spaces or furniture. We operate a policy of continuous improvement and individual features such as kitchen and bathroom layouts, doors, windows, garages and elevational treatments may vary from time to time. Consequently these particulars should be treated as general guidance only and do not constitute a contract, part of a contract or a warranty.



GROUND FLOOR

Living/Dining Room 4.043m x 3.545m 13'3" x 11'8" Bedroom 3 4.043m x 3.289m 13'3" x 10'9"

Total Area 99.73 sq.m. 1072 sq.ft.

FIRST FLOOR

3.665m x 1.875m 12'0" x 6'2" Bedroom 2 4.043m x 3.191m 13'3" x 10'6" Bedroom 1 4.424m x 2.974m 14'6" x 9'9"

3 3

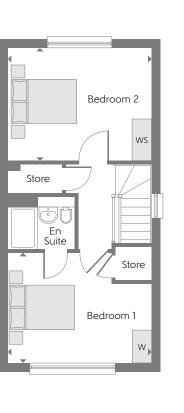
SECOND FLOOR











Ground Floor

First Floor

Second Floor

SECOND FLOOR

Clks - Cloakroom W - Fitted Wardrobe WS - Wardrobe Space (suggestion only, wardrobe not included) B - Boiler

Furniture arrangements are for illustrative purposes only. Items are not included, nor to scale.

The items shown in this key may be subject to change, and positions could vary from those indicated on this floorplan. Please refer to Sales Advisor for details of your selected plot. Computer generated image shown. External finishes, landscaping and configuration may vary from plot to plot. Please refer to Sales Advisor for further details. All dimensions are approximate and should not be used for carpet sizes, appliance spaces or furniture. We operate a policy of continuous improvement and individual features such as kitchen and bathroom layouts, doors, windows, garages and elevational treatments may vary from time to time. Consequently these particulars should be treated as general guidance only and do not constitute a contract, part of a contract or a warranty.



GROUND FLOOR

Total Area

FIRST FLOOR

3.875m x 1.912m 12'9" x 6'3" Living Room 4.043m x 3.309m 13'3" x 10'10" Bedroom 1 4.043m x 3.087m 13'3" x 10'2" Family/Dining Room 4.043m x 3.334m 13'3" x 10'11" Bedroom 3 4.043m x 3.191m 13'3" x 10'6" Bedroom 2 4.043m x 3.181m 13'3" x 10'5"

105.21 sq.m. 1132 sq.ft.

THE HOUSES SPECIFICATION

GENERAL SPECIFICATION

- Walls and ceilings painted in Crown matt white emulsion
- Fitted wardrobes to bedroom 1
- Combination boiler with dual zoned 3-way heating programmer and room thermostatic controls
- Smoke, heat and carbon monoxide detectors
- External tap
- Paving to footpaths and patios
- Turf and planting to front gardens
- 10-year NHBC warranty

KITCHEN

- Contemporary kitchens with soft close doors and drawers
- Silestone worktops with upstand
- Built in electric stainless-steel oven and cooker hood with glass splashback
- Gas hob
- Integrated fridge/freezer
- Integrated dishwasher
- Feature LED under unit lighting
- White sockets and switches
- Space and services for a washer/dryer

BATHROOM

- White Roca sanitaryware
 - Chrome Bristan fittings
 - Roca WC with concealed cistern and dual chrome flush
- Full height tiling to wet walls in bathrooms and en suites
- Splashback tiling to wash hand basins in cloakrooms
- Mira 'Minimal' thermostatic shower
- Heated chrome towel rail

ELECTRICAL

- White recessed spotlights to kitchen, bathroom and en suites plus in the living/dining area of The Parkman and Walker housetypes
- Energy efficient pendants lights to living room and bedrooms
- Dedicated power, USB and data points for home working
- USB points to kitchen, living room and bedroom 1
- TV point and Cat 6 network point to living room, family room, study and bedroom 1
- Telephone point and dual connection satellite point to living room (subject to future connection by purchaser)
- External up and down wall lights to front and rear

Photography of a previous Showhome.

OLD ROYAL CHACE

UPGRADE AND PERSONALISE YOUR HOME


TAILOR YOUR INTERIORS
TO REFLECT YOUR TASTE

Every Bellway home has been lovingly designed and crafted to provide a versatile living space that is simply begging to be turned from a blank canvas into a place to call home. It's for this reason that Bellway Additions offers you the opportunity to upgrade your interior specification to reflect your own personality.


We have a range of options available, from adding integrated appliances to upgrading your flooring and bathroom tiles. Once you have chosen your Additions we'll ensure they are all expertly fitted and finished by the time you move in, giving you the peace of mind that your new home will reflect your own personal taste from day one.

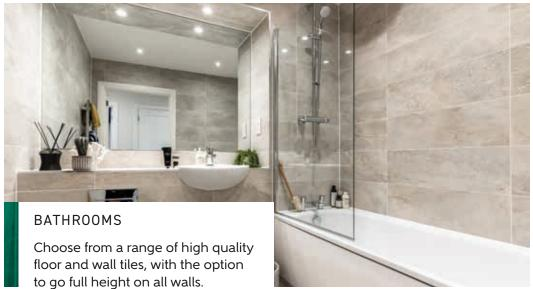
FLOORING


Completely transform your interior by selecting from a variety of Amtico and carpets.











The options available may vary by development and orders can only be accepted up to certain stages of the construction process. Please ask your Sales Advisor to show you the full range of product upgrades available on your development and chosen home.

Upgrade your home with additional BT, TV, USB or electrical sockets.

A REPUTATION BUILT ON SOLID FOUNDATIONS

BELLWAY LONDON HAS BEEN BUILDING EXCEPTIONAL QUALITY NEW HOMES THROUGHOUT THE UK FOR OVER 75 YEARS, CREATING OUTSTANDING PROPERTIES IN DESIRABLE LOCATIONS

Bellway London has earned a strong reputation for high standards of design, build quality and customer service. From the location of the site, to the design of the home, to the materials selected, we ensure that our impeccable attention to detail is at the forefront of our build process.

We create developments which foster strong communities and integrate seamlessly with the local area. Each year, Bellway London commits to supporting education initiatives, providing transport and highways improvements, healthcare facilities and preserving - as well as creating - open spaces for everyone to enjoy.

Our high standards are reflected in our dedication to customer service and we believe that the process of buying and owning a Bellway London home is a pleasurable and straightforward one. Having the knowledge, support and advice from a committed Bellway London team member will ensure your home-buying experience is seamless and rewarding, at every step of the way.

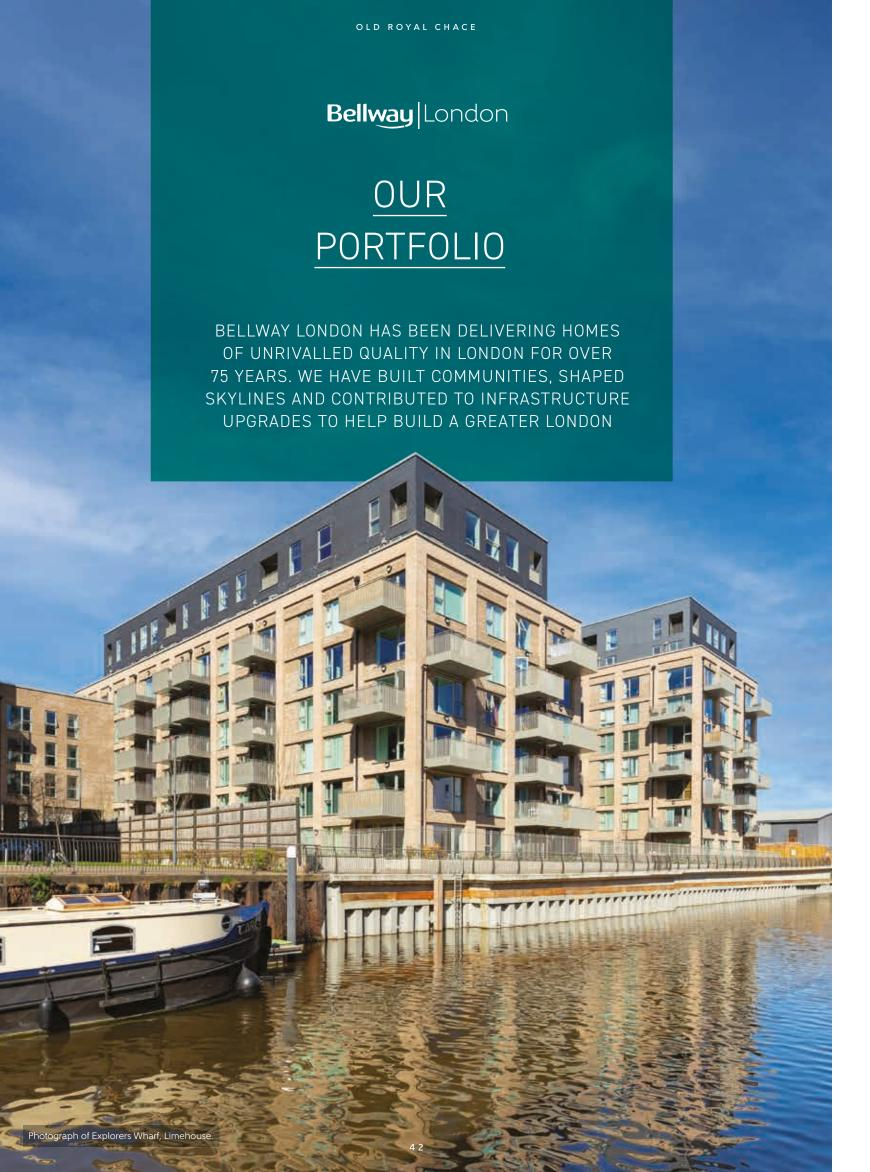
Bellway London abides by the New Homes Quality Code, an independent industry code established to champion quality new homes and deliver better outcomes for consumers.







0



COMPLETED DEVELOPMENTS

ST GEORGE'S PARK

HORNCHURCH



- 1 and 2 bedroom apartments plus 2, 3, 4 & 5 bedroom houses
- Parking available
- Children's play area
- Just one mile from the centre of Hornchurch
- 10 minutes walk to Hornchurch station

BLUENOTE APARTMENTS

HAYES



- 1, 2 and 3 bedroom apartments
- Part of the regeneration of the old vinyl factory, once home to EMI Records
- Concierge service
- Landscaped communal gardens and roof terrace
- Ground floor parking
- Less than a 5 minute walk to Hayes station

WATERSIDE AT RIVERWELL

WATFORD



- 1, 2 & 3 bedroom apartments bordering the River Colne
- On-site gym
- Concierge service
- Residents' private roof terraces and podium gardens
- Balcony or terrace to all homes
- Walking distance to Bushey train station with trains to London Euston taking approximately 20 minutes

LION WHARF

OLD ISLEWORTH



- 1, 2 and 3 bedroom apartments
- Set on the banks of the River Thames
- 20 minutes walk to Isleworth train station
- All units have either balcony or terraces
- Underground parking



SHARMIN & GERGO

SHARMIN AND GERGO RECENTLY FOUND THEIR DREAM TWO-BEDROOM APARTMENT AT BELLWAY LONDON'S NEARBY BECKTON PARKSIDE DEVELOPMENT.



"It was only when we looked around Beckton Parkside that we were sure of what we wanted – it ticked all the boxes. There was also something about owning a new-build home that was really attractive to us," says Sharmin.

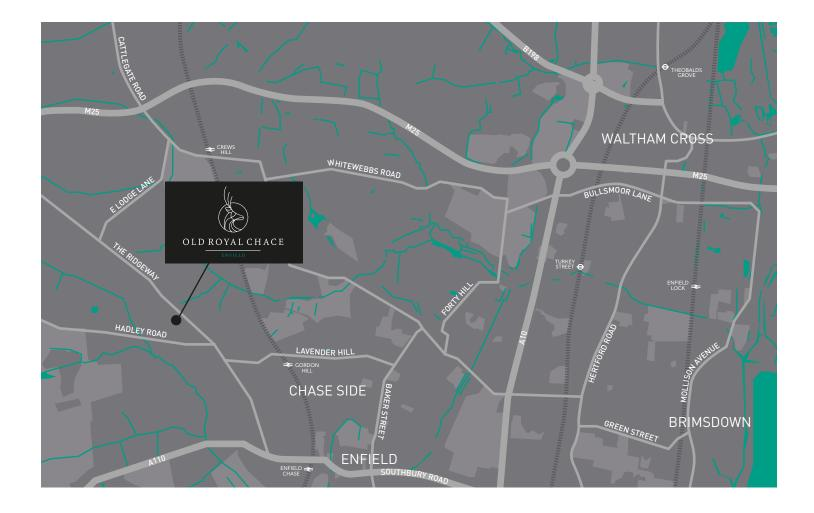
"We are really looking forward to the summer when the weather gets a bit better, so we can take full advantage of the garden and meet more of our neighbours."

Describing how their lives have changed since moving in, Sharmin said: "I think the main thing is how happy we are. Having our own space was a really big thing for us and we feel much more content now that we have achieved it.

"The customer service we received was amazing. I have already recommended Bellway to my friends and family who are also looking to purchase their first property soon."



162 THE RIDGEWAY, ENFIELD EN2 8AR



Bellway London

Bellway Homes Limited (North London Division) Bellway House, Bury Street, Ruislip HA4 7SD

Telephone: 0203 993 2433 | www.bellwaylondon.co.uk | @@bellwaylondon | 6 bellwaylondon

Please note that while every effort has been taken to ensure the accuracy of the information provided within this brochure, particulars regarding local amenities and their proximity should be considered as general guidance only. Computer generated images are shown for illustrative purposes only. The identification of schools and other educational establishments is intended to demonstrate the relationship to the development only and does not represent a guarantee of eligibility or admission. Journey times are representative of journeys made by car unless stated otherwise and may vary according to travel conditions and time of day. Sources: Google, The AA, National Rail and Transport for London. The particulars in this brochure are for illustration only. We operate a policy of continuous improvement and individual features such as kitchen and bathroom layouts, doors, windows, garages and elevational treatments may vary from time to time. Consequently, these particulars should be treated as general guidance only and do not constitute a contract, part of a contract or a warranty. All maps are for illustrative purposes only and not to scale. 00264-17/10/23.

