

CROSSWAYS

QUARTER

Bellway London

INTRODU LOCATION TRAVEL YOUR NE THE PLA ABOUT B CONTAC



CROSSWAYS QUARTER IS A COLLECTION OF 1, 2 AND 3 BEDROOM APARTMENTS IN GREENHITHE

CONTENTS

| UCTION | 2 |
|-------------|----|
|)N | 4 |
| CONNECTIONS | 10 |
| EW HOME | 12 |
| ANS | 24 |
| BELLWAY | 70 |
| TS AND MAP | 76 |
| | |

CROSSWAYS QUARTER

LONDON LIVING BELLWAY STYLE

ed image of Avon Apartments and photography of nearby Bellway London Show Apartment.

2

C R O



Crossways Quarter is a desirable collection of 1, 2 and 3 bedroom apartments located in Greenhithe, close to the River Thames. With worldclass shopping, international transport links and the city centre all within easy reach, a home here is ideally suited to commuters and young families looking for a quieter life while keeping their finger on the pulse of the capital.



AN UNRIVALLED LOCATION

 \gg

CROSSWAYS

Located within the Thames Gateway regeneration, Crossways Quarter is just minutes from excellent road and rail connections. With a wealth of amenities nearby, this brand-new neighbourhood puts sustainability, community and quality of life at its heart.

and and

DISCOVER GREENHITHE

Situated on the bank of the river Thames, Greenhithe offers day-to-day essentials such as a surgery, post office, library and community centre, while neighbouring Swanscombe plays home to a leisure centre for keeping fit, plus a choice of local cafés and eateries.

Bluewater and Lakeside Shopping Centres with their seemingly endless choice of shops, restaurants and entertainment facilities can be reached in a few minutes by car. Alternatively, it's a 14-minute drive to Dartford's thriving town centre.





6



THE ORCHARD THEATRE Dartford's town-centre theatre offers a long list of music, comedy and stage shows including some of the country's most sought-after productions.





LAKESIDE





THURROCK Thurrock boasts 18 miles of beautiful riverfront and is dotted with an abundance of parks, open spaces and historic landmarks.

This renowned retail and leisure complex has everything from shopping, dining and drinking to bowling, cinema and even a water park.

BLUEWATER SHOPPING CENTRE

This 240-acre site comprises 300 stores and a huge selection of bars, restaurants, cafés and entertainment that can cater for everyone.



IT'S EASY TO GET A BREAK FROM THE STRESSES PARKS AND GREEN SPACES



WORCESTER PARK DA9 9RA

(*) 15 minutes on foot 🚳 5 minutes by bike

Worcester Park is a large parkland area that includes open space, woodland, walking trails and a wellequipped play area.



EAGLES ROAD PARK DA9 9QZ

🚳 5 minutes by bike (a) 3 minutes by car

This nearby area of woodland overlooking the River Thames is perfect for an afternoon stroll among nature.



DARENTH COUNTRY PARK DA2 6GW

🚳 15 minutes by bike 9 minutes by car

A beautiful mixture of grazing pastures, wildflower meadows, an orchard and a playground make this the perfect escape.



HESKETH PARK DA1 1QZ

l5 minutes by bike (a) 10 minutes by car

Great for sports lovers, Hesketh Park is home to a cricket ground, bowls club and tennis courts, surrounded by planted areas.



facilities.

DARTFORD CENTRAL PARK DA1 1JP

🚳 18 minutes by bike (a) 11 minutes by car

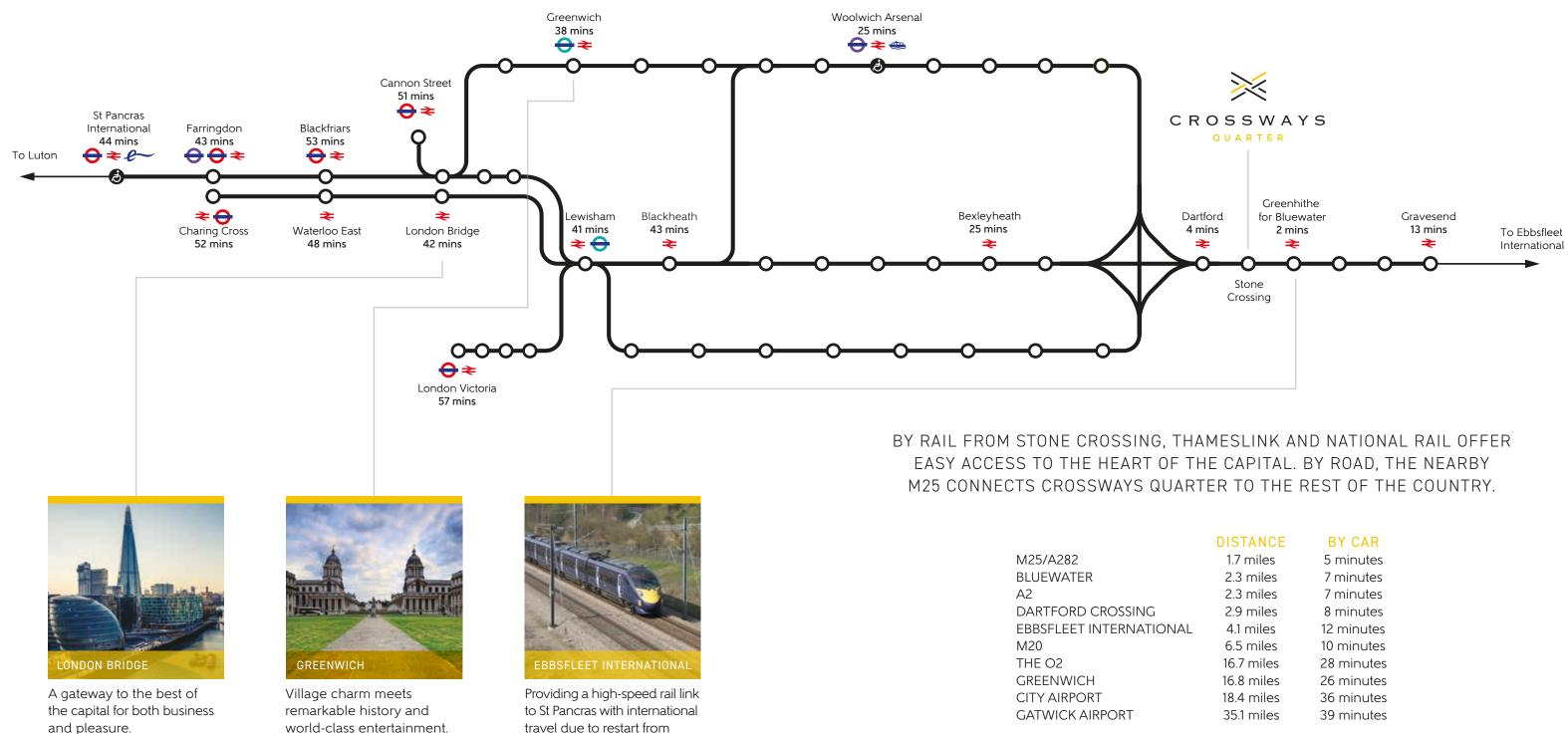
A 26-acre park in the centre of Dartford offering a wide variety of places to unwind, from formal gardens to sports



SWANSCOMBE MARSHES DA11 9BB 🚳 18 minutes by bike 😑 15 minutes by car

Rich in wildlife and a haven for breeding birds, Swanscombe Marshes makes the ideal place to explore in the fresh air.

CONNECTED TO THE CITY AND BEYOND



Ebbsfleet International in 2024 to a number of European cities including Paris.

10

| | DISTANCE | BY CAR |
|-----|------------|------------|
| | 1.7 miles | 5 minutes |
| | 2.3 miles | 7 minutes |
| | 2.3 miles | 7 minutes |
| | 2.9 miles | 8 minutes |
| NAL | 4.1 miles | 12 minutes |
| | 6.5 miles | 10 minutes |
| | 16.7 miles | 28 minutes |
| | 16.8 miles | 26 minutes |
| | 18.4 miles | 36 minutes |
| | 35.1 miles | 39 minutes |
| | | |

Travel distances and times are approximate only, taken from Google Maps. Travel times from the nationalrail.co.uk taken from Stone Crossing train station.

YOUR NEW HOME AWAITS

INTRODUCING OUR COLLECTION OF 1, 2 AND 3 BEDROOM APARTMENTS

Computer generated image of Avon Apartments.

FIVE STAR FACILITIES

DISCOVER LUXURY LIVING AT CROSSWAYS QUARTER WITH A PLETHORA OF FACILITIES AT YOUR FINGERTIPS

14

WORK HUB

Bellway London

Computer generated image of indicative work hub.

÷ WORK HUB Work Hub allows residents exclusive access to a quiet, dedicated work space with WiFi.

CAR PARKING

You'll rest easy knowing that when you return home every day there's car parking available, a parking space is included as standard with every apartment.



COMMUNAL GARDENS Landscaped communal gardens allow you to enjoy natural outdoor space.

SECURE CYCLE STORAGE There's plenty of secure storage space on the ground floor to leave your bicycle with peace of mind.

HOME WORKING THAT WORKS FOR YOU

WORKING FROM HOME IS MADE EASIER WITH DEDICATED WORKING SPACE AND HYPERFAST CONNECTIVITY FROM THE DAY YOU MOVE IN

The apartments at Crossways Quarter offer versatility to create a practical homeworking environment. Spacious, open-plan interiors with an additional socket, data point and USB port for home working zones and the option of transforming a spare bedroom into a dedicated home office, makes it easy to create a healthy balance between personal and professional life.

Getting online couldn't be easier, your new home at Crossways Quarter will be connected to hyper-fast broadband and can be activated on the day you move in with a simple telephone call.




DEDICATED HOME WORKING ZONE WITH AN ADDITIONAL SOCKET AND USB PORTS



CONNECT TO HYPEROPTIC BROADBAND, THAT'S 12X FASTER* THAN THE UK AVERAGE, FROM THE DAY YOU MOVE IN

Photograph taken at nearby development. *Broadband speed calculations: The UK's average broadband speeds are 71.8Mbps for downloads and 14.2Mbps for uploads, compared to Hyperoptic's top average speed of 900Mbps which is achieved through a wired connection. Average speeds taken from Ofcom's 'UK Home Broadband Performance' measurement period May 2020.




THE LIVING SPACE

- 1 Walls and ceilings finished in white
- 2 Laminate wood flooring
- 3 Pencil rounded skirting and architraves
- 4 Media plate to living room with Virgin media and Sky Q (connection to Sky to be arranged by purchaser via communal satellite dish)
- 5 LED downlights to living rooms
- 6 Mains linked smoke detector with battery backup
- 7 UPVC composite doors and windows
- 8 Video door entry system
- 9 Gas central heating and mechanical ventilation heat recovery (MVHR) system

THE KITCHEN

- 1 Soft close doors and drawers
- 2 Handle-less wall units
- 3 Built in stainless steel oven, black glass ceramic hob and stainless steel hood
- 4 Integrated fridge/freezer
- 5 Removable cupboard with space for a dishwasher and microwave (to selected apartments where space allows)
- 6 Feature LED lighting
- 7 Satin chrome sockets and switches
- 8 Space and services for a washer dryer in utility cupboard

All appliances come complete with manufacturer warranties for your peace of mind.



THE BEDROOMS

- 1 Fitted wardrobes to bedroom 1 with mirror sliding doors
- 2 BT socket and TV/data point to bedroom 1
- 3 Carpets to all bedrooms
- 4 Energy efficient pendant light to all bedrooms

THE BATHROOM AND EN SUITE



- White Roca sanitaryware 1
- 2 Chrome Bristan fittings
- Floor mounted WC with concealed cistern 3
- 4 Roca dual chrome flush
- 5 Fully ceramic tiled walls around bath/ shower (half tiled to remaining walls)
- Ceramic tiles to floor 6
- Mira 'Relate ERD' thermostatic shower 7
- 8 Heated chrome towel rail
- 9| Mirrored bathroom cabinet with LED lighting and shaver socket

BEDROOMS

UPGRADE AND PERSONALISE YOUR HOME


Every Bellway home has been lovingly designed and crafted to provide a versatile living space that is simply begging to be turned from a blank canvas into a place to call home. It's for this reason that Bellway Additions offers you the opportunity to upgrade your interior specification to reflect your own personality.

We have a range of options available, from adding integrated appliances to upgrading your flooring and bathroom tiles. Once you have chosen your Additions we'll ensure they are all expertly fitted and finished by the time you move in, giving you the peace of mind that your new home will reflect your own personal taste from day one.

FLOORING

Completely transform your interior by selecting from a choice of upgraded carpets, laminate or ceramic tiles.



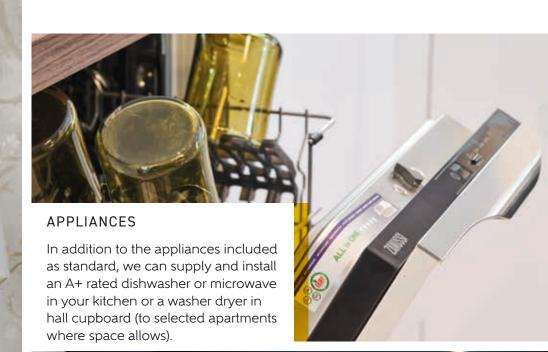




Choose from a range of high quality floor and wall tiles, with the option to go full height on all walls.











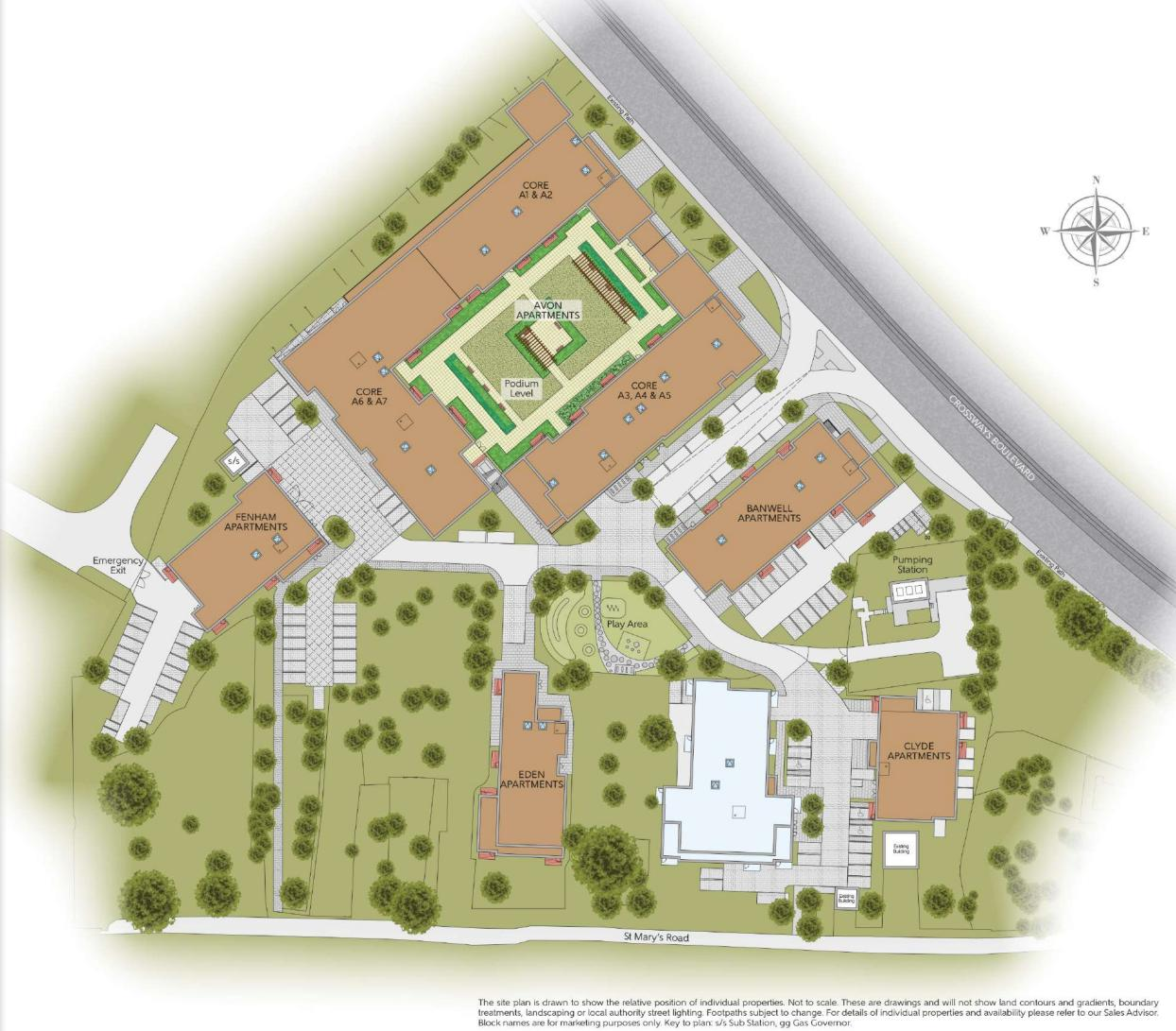
KITCHENS

Personalise your kitchen by choosing from a range of doors and units, worktops and splashbacks.

> The options available may vary by development and orders can only be accepted up to certain stages of the construction process. Please ask your Sales Advisor to show you the full range of product upgrades available on your development and chosen home.







INTRODUCING OUR COLLECTION OF 1, 2 AND 3 BEDROOM APARTMENTS PLOTS 1 - 141

AVON APARTMENTS



(CORES A1 & A2)

PLOT1 TYPE CQ56

| Kitchen/Living/Dining Room | 7.200m x 3.770m | 23'7" x 12'4" |
|----------------------------|-------------------|--------------------|
| Bedroom | 3.885m x 3.840m | 12'9" x 12'7" |
| Total Area | 55.4 sq.m. | 596 sq.ft . |
| PLOT 2 TYPE CQ9 | | |
| Kitchen/Living/Dining Room | 7.200m x 3.885m | 23'7'' x 12'9" |
| Bedroom | 4.182m x 3.245m | 13'9" x 10'8" |
| Total Area | 50.2 sq.m. | 540 sq.ft . |
| PLOT 3 TYPE CQ10 | | |
| Kitchen/Living/Dining Room | 7.219m x 3.635m | 23'8" x 11'11" |
| Bedroom 1 | 3.648m x 3.305m | 12'0" x 10'10" |
| Bedroom 2 | 5.279m x 2.650m | 17'4" x 8'8" |
| Total Area | 73.5 sq.m. | 791 sq.ft. |

PLOTS 4, 5 & 6 TYPE CQ4

| Kitchen/Living/Dining Room | 7.200m x 3.600m | 23'7" x 11'10 |
|----------------------------|-------------------|-------------------|
| Bedroom 1 | 5.455m x 2.763m | 17'11" x 9'1" |
| Bedroom 2 | 3.885m x 3.278m | 12'9" x 10'9 |
| Total Area | 72.0 sq.m. | 775 sq.ft. |

PLOT 7 TYPE CQ3

| Kitchen/Living/Dining Room | 7.200m x 3.046m | 23'7'' x 10'0" |
|----------------------------|-------------------|-------------------|
| Bedroom 1 | 4.913m x 3.546m | 16'1" x 11'8" |
| Bedroom 2 | 4.347m x 2.401m | 14'3" x 7'11" |
| Total Area | 65.0 sq.m. | 700 sq.ft. |

PLOT 8 TYPE CQ2

| Bedroom 1 4.6 Bedroom 2 4.4 Bedroom 3 3.6 | 75m x 3.787m 19m x 3.251m 82m x 2.842m | 19'5" x 15'4 15'4" x 12'5 14'6" x 10'8 12'1" x 9'4" 972 sq.ft . |
|---|--|--|
|---|--|--|

PLOT 37 TYPE CQ1

| Kitchen/Living/Dining Room Bedroom 1 | 5.646m x 5.319m 4.378m x 3.238m | 18'6" x 17'5" 14'4" x 10'7" |
|---|------------------------------------|--------------------------------|
| Bedroom 2 | 4.181m x 3.063m | 13'9" x 10'1" |
| Bedroom 3 | 2.995m x 2.965m | 9'10" x 9'9" |
| Total Area | 88.9 sq.m. | 957 sq.ft. |



Some items shown in this key may be subject to change, and positions could vary from those indicated on this floorplan. Please refer to Sales Advisor for details of your selected plot. External finishes, landscaping and configuration may vary from plot to plot. Please refer to Sales Advisor for further details. All dimensions are approximate and should not be used for carpet sizes, appliance spaces or furniture. Furniture not to scale and all positions are indicative. Kitchen layouts are subject to change. We operate a policy of continuous improvement and individual features such as kitchen and bathroom layouts, doors, windows, garages and elevational treatments may vary from time to time. Consequently these particulars should be treated as general guidance only and do not constitute a contract, part of a contract or a warranty.









KEY

 1 Bedroom Apartment
 W

 2 Bedroom Apartment
 •

 3 Bedroom Apartment

Fitted Wardrobe Indicates where dimensions are taken from

29

(CORES A1 & A2)

PLOTS 9 & 19 TYPE CQ52

| Bedroom 14.9Bedroom 23.9 | 81m x 5.872m 19'4" x 19'3' 70m x 4.656m 16'4" x 15'3' 18m x 3.662m 12'10" x 12'C 0 sq.m. 926 sq.ft. |
|--------------------------|--|
|--------------------------|--|

PLOTS 10 & 20 TYPE CQ51

| | nen/Living/Dining Room | | 23'7" x 14'5' |
|------|------------------------|-----------------|---------------|
| | room 1 | 5.216m x 3.546m | 17'1" x 11'8" |
| | room 2 | 3.418m x 2.221m | 11'3" x 7'3" |
| Iota | ll Area | 65.2 sq.m. | 702 sq.ft. |

PLOTS 11, 14, 15, 16, 21, 24, 25 & 26 TYPE CQ4

| Kitchen/Living/Dining Room Bedroom 1 | 7.200m x 3.600m 5.455m x 2.763m | 23′7″ x 11′10″ 17′11″ x 9′1″ |
|---|------------------------------------|---------------------------------|
| Bedroom 2 | 3.885m x 3.278m | 12'9" x 10'9" |
| Total Area | 72.0 sq.m. | 775 sq.ft. |

PLOTS 12 & 22 TYPE CQ9

| | 540 sq.ft. |
|--|----------------|
| Bedroom 4.182m x 3.245m 1 | 13'9" x 10'8" |
| Kitchen/Living/Dining Room 7.200m x 3.885m 2 | 23'7'' x 12'9' |

PLOTS 13 & 23 TYPE CQ10

| Kitchen/Living/Dining Room | 7.219m x 3.635m | 23'8'' x 11'11" |
|----------------------------|-----------------|-----------------|
| Bedroom 1 | 3.648m x 3.305m | 12'0" x 10'10" |
| Bedroom 2 | 5.279m x 2.650m | 17'4" x 8'8" |
| Total Area | 73.5 sq.m. | 791 sq.ft. |

PLOTS 17 & 27 TYPE CQ3

|)m x 3.046m 2 | 3'7'' x 10'(|
|---------------|--------------|
| ` | |

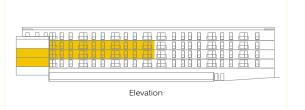
PLOTS 18 & 28 TYPE CQ2

| Total Area | | 90.3 sq.m. | 972 sq.ft. |
|---------------|----------------|-----------------|--------------|
| Bedroom 3 | | 3.682m x 2.842m | 12'1" x 9'4" |
| Bedroom 2 | | 4.419m x 3.251m | 14′6″ x 10′8 |
| Bedroom 1 | | 4.675m x 3.787m | 15′4″ x 12′5 |
| Kitchen/Livir | ig/Dining Room | 5.927m x 4.675m | 19′5″ x 15′4 |
| | | | |



Some items shown in this key may be subject to change, and positions could vary from those indicated on this floorplan. Please refer to Sales Advisor for details of your selected plot. External finishes, landscaping and configuration may vary from plot to plot. Please refer to Sales Advisor for further details. All dimensions are approximate and should not be used for carpet sizes, appliance spaces or furniture. Furniture not to scale and all positions are indicative. Kitchen layouts are subject to change. We operate a policy of continuous improvement and individual features such as kitchen and bathroom layouts, doors, windows, garages and elevational treatments may vary from time to time. Consequently these particulars should be treated as general guidance only and do not constitute a contract, part of a contract or a warranty.







PLOTS 18 & 28 TYPE CQ2

TYPE CQ52



KEY



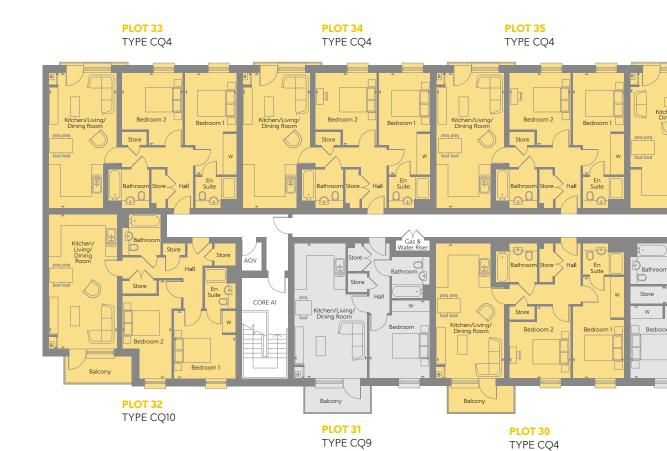
AVON APARTMENTS (CORES A1 & A2)

PLOT 29 TYPE CQ55

| Kitchen/Living/Dining Room Bedroom Total Area | 7.200m x 3.367m 3.885m x 3.225m 48.1 sq.m. | 23'7" × 11'1" 12'9" × 10'7" 518 sq.ft. |
|---|--|---|
| PLOTS 30, 33, 34 & 35 | TYPE CQ4 | |
| Kitchen/Living/Dining Room Bedroom 1 Bedroom 2 Total Area | 7.200m x 3.600m 5.455m x 2.763m 3.885m x 3.278m 72.0 sq.m. | 23'7" × 11'10" 17'11" × 9'1" 12'9" × 10'9" 775 sq.ft. |
| PLOT 31 TYPE CQ9 | | |
| Kitchen/Living/Dining Room Bedroom Total Area | 7.200m x 3.885m 4.182m x 3.245m 50.2 sq.m . | 23'7'' x 12'9" 13'9" x 10'8" 540 sq.ft. |
| PLOT 32 TYPE CQ10 | | |
| Kitchen/Living/Dining Room Bedroom 1 Bedroom 2 Total Area | 7.219m x 3.635m 3.648m x 3.305m 5.279m x 2.650m 73.5 sq.m. | 23'8'' x 11'11" 12'0" x 10'10" 17'4" x 8'8" 791 sq.ft . |
| | | |

PLOT 36 TYPE CQ54

| Kitchen/Living/Dining Room | 7.200m x 4.417m | 23'7" x 14'6 |
|----------------------------|-----------------|---------------|
| Bedroom 1 | 3.969m x 3.205m | 13'0" x 10'6' |
| Bedroom 2 | 3.225m x 2.851m | 10'7" x 9'4" |
| Total Area | 65.4 sq.m. | 704 sq.ft. |



Some items shown in this key may be subject to change, and positions could vary from those indicated on this floorplan. Please refer to Sales Advisor for details of your selected plot. External finishes, landscaping and configuration may vary from plot to plot. Please refer to Sales Advisor for further details. All dimensions are approximate and should not be used for carpet sizes, appliance spaces or furniture. Furniture not to scale and all positions are indicative. **Kitchen layouts are subject to change**. We operate a policy of continuous improvement and individual features such as kitchen and bathroom layouts, doors, windows, garages and elevational treatments may vary from time to time. Consequently these particulars should be treated as general guidance only and do not constitute a contract, part of a contract or a warranty.









KEY

1 Bedroom Apartment
 2 Bedroom Apartment

AVON APARTMENTS (CORES A3, A4 & A5) Level 1

PLOT 38 TYPE CQ1

| Kitchen/Living/Dining Room | 5.646m x 5.319m | 18'6" x 17'5 |
|----------------------------|-----------------|---------------|
| | 4.378m x 3.238m | 14'4" x 10'7 |
| Bedroom 1 | | |
| Bedroom 2 | 4.181m x 3.063m | 13'9" x 10'1' |
| Bedroom 3 | 2.995m x 2.965m | 9'10" x 9'9" |
| Total Area | 88.9 sq.m. | 957 sq.ft. |
| | | |

PLOT 39 TYPE CQ19

| Kitchen/Living/Dining Room | 7.400m x 4.905m | 24'3" x 16'1" |
|----------------------------|-----------------|---------------|
| Bedroom 1 | 4.050m x 3.423m | 13'3" x 11'3" |
| Bedroom 2 | 3.163m x 2.463m | 10'5" x 8'1" |
| Total Area | 69.4 sq.m. | 747 sq.ft. |

PLOTS 40, 42 & 66 TYPE CQ4

| Bedroom 1 | 5.455m x 2.763m | 17'11" x 9'1" |
|------------|--------------------|---------------|
| Bedroom 2 | 3.885m x 3.278m | 12'9" x 10'9 |
| Bedroom 2 | 3.885m x 3.278m | 12'9" x 10'9 |
| Total Area | 72.0 sa.m . | 775 sa.ft. |

PLOT 41 TYPE CQ4v1

| Kitchen/Living/Dining Room | 6.872m x 3.600m | 22'7" x 11'10' |
|----------------------------|-----------------|----------------|
| Bedroom 1 | 5.455m x 2.763m | 17'11" × 9'1" |
| Bedroom 2 | 3.885m x 3.278m | 12'9" x 10'9" |
| Total Area | 70.7 sq.m. | 761 sq.ft. |
| | | |

PLOT 43 TYPE CQ57

| Kitchen/Living/Dining Room | 7.200m x 5.055m | 23'7" x 16'7" |
|----------------------------|-----------------|---------------|
| Bedroom 1 | 6.703m x 4.642m | 22'0" × 15'3" |
| Bedroom 2 | 4.642m x 2.750m | 15'3" × 9'0" |
| Total Area | 92.4 sq.m. | 995 sq.ft. |
| | | |

PLOT 64 TYPE CQ17

| Kitchen/Living/Dining Room | 5.625m x 4.164m | 18'5" x 13'8" |
|----------------------------|-----------------|---------------|
| Bedroom 1 | 6.489m x 2.750m | 21'3" × 9'0" |
| Bedroom 2 | 4.687m x 2.685m | 15'4" x 8'10" |
| Total Area | 73.0 sq.m. | 786 sq.ft. |

PLOT 65 TYPE CQ18

| Kitchen/Living/Dining Room | 6.872m x 3.843m | 22'7" x 12'7" |
|----------------------------|-----------------|---------------|
| Bedroom | 3.797m x 3.412m | 12'5" × 11'2" |
| Total Area | 51.6 sq.m. | 555 sq.ft. |

PLOT 67 TYPE CQ15

| Kitchen/Living/Dining Room | 6.988m x 4.151m | 22'11" x 13'7" |
|----------------------------|-----------------|----------------|
| Bedroorn 1 | 3.795m x 3.506m | 12'5" x 11'6" |
| Bedroom 2 | 3.761m x 3.456m | 12'4" x 11'4" |
| Total Area | 75.6 sq.m. | 814 sq.ft. |

23'7" x 16'7" 16'1" x 10'6"

615 sq.ft.

PLOT 68 TYPE CQ16

| Kitchen/Living/Dining Room | 7.200m x 5.042m |
|----------------------------|-----------------|
| Bedroom | 4.905m x 3.213m |
| Total Area | 57.1 sq.m. |



CORE A5



PLOT 66 TYPE CQ4

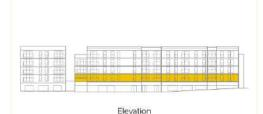
Kitchen/Living Dining Room

Balcony

Balcony

Some items shown in this key may be subject to change, and positions could vary from those indicated on this floorplan. Please refer to Sales Advisor for details of your selected plot. External finishes, landscaping and configuration may vary from plot to plot. Please refer to Sales Advisor for further details. All dimensions are approximate and should not be used for carpet sizes, appliance spaces or furniture. Furniture not to scale and all positions are indicative. Kitchen layouts are subject to change. We operate a policy of continuous improvement and individual features such as kitchen and bathroom layouts, doors, windows, garages and elevational treatments may vary from time to time. Consequently these particulars should be treated as general guidance only and do not constitute a contract, part of a contract or a warranty.







(CORES A3, A4 & A5)

PLOTS 44 & 51 TYPE CQ19

| Total Area | 69.4 sq.m. | 747 sq.ft. |
|----------------------------|-----------------|--------------|
| Bedroom 2 | 3.163m x 2.463m | 10'5" x 8'1" |
| Bedroom 1 | 4.050m x 3.423m | 13'3" x 11'3 |
| Kitchen/Living/Dining Room | 7.400m x 4.905m | 24'3" x 16' |
| | | |

PLOTS 45, 47, 54, 69 & 74 TYPE CQ4

| Total Area | 72.0 sg.m. | 775 sg.ft. |
|----------------------------|-------------------|----------------|
| Bedroom 2 | 3.885m x 3.278m | 12'9" x 10'9" |
| Bedroom 1 | 5.455m x 2.763m | 17'11" x 9'1" |
| Kitchen/Living/Dining Room | n 7.200m x 3.600m | 23′7″ x 11′10′ |
| | | |

PLOTS 46 & 53 TYPE CQ4v1

| Bedroom 1 S Bedroom 2 | 5.455m x 2.763m 3.885m x 3.278m | 22'7" x 11'10 17'11" x 9'1" 12'9" x 10'9' 761 sq.ft . |
|--------------------------|------------------------------------|---|
|--------------------------|------------------------------------|---|

PLOTS 48 & 55 TYPE CQ9

| Bedroom 4.182m | x 3.245m 13'9" x 10 | |
|-----------------------------------|----------------------|--|
| Kitchen/Living/Dining Room 7.200m | x 3.885m 23'7'' x 12 | |

PLOTS 49 & 56 TYPE CQ51

| Kitchen/Living/Dining Room | 7.200m x 4.392m | 23'7" x 14'5" |
|----------------------------|-----------------|---------------|
| Bedroom 1 | 5.216m x 3.546m | 17'1" x 11'8" |
| Bedroom 2 | 3.418m x 2.221m | 11'3" x 7'3" |
| Total Area | 65.2 sq.m. | 702 sq.ft. |

PLOTS 50 & 57 TYPE CQ52

| Kitchen/Living/Dining Room | 5.881m x 5.872m | 19′4″ x 19′3″ |
|----------------------------|-------------------|--------------------|
| Bedroom 1 | 4.970m x 4.656m | 16′4″ x 15′3″ |
| Bedroom 2 | 3.918m x 3.662m | 12′10″ x 12′0 |
| Total Area | 86.0 sg.m. | 926 sa.ft . |

PLOTS 70 & 75 TYPE CQ15

| Kitchen/Living/Dining Room | 6.988m x 4.151m | 22'11'' x 13'7" |
|----------------------------|-----------------|-----------------|
| Bedroom 1 | 3.795m x 3.506m | 12′5″ x 11′6″ |
| Bedroom 2 | 3.761m x 3.456m | 12'4" x 11'4" |
| Total Area | 75.6 sq.m. | 814 sq.ft. |

PLOTS 71 & 76 TYPE CQ53

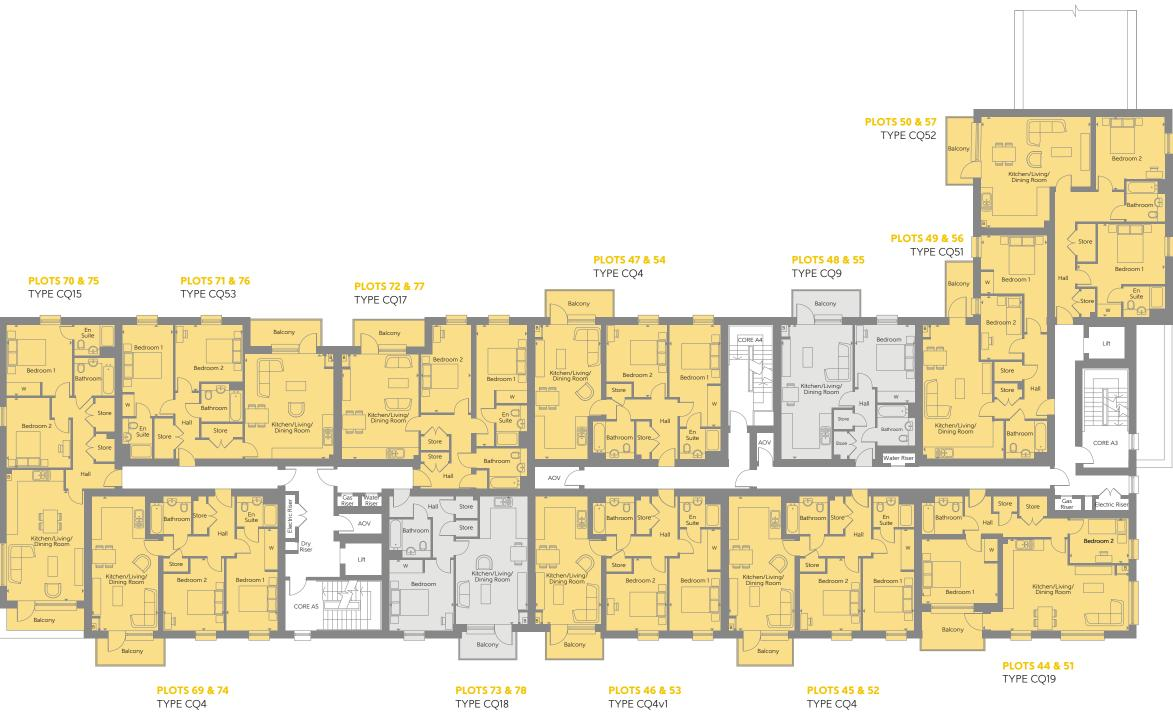
| Kitchen/Living/Dining Room | 5.625m x 4.784m | 18′5″ x 15′8″ |
|----------------------------|-----------------|----------------|
| Bedroom 1 | 4.905m x 2.763m | 16'1" x 9'1" |
| Bedroom 2 | 3.613m x 3.552m | 11'10" x 11'8" |
| Total Area | 74.0 sq.m. | 797 sq.ft. |

PLOTS 72 & 77 TYPE CQ17

| Kitchen/Living/Dining Room | 5.625m x 4.164m | 18′5″ x 13′8″ |
|----------------------------|-----------------|----------------|
| Bedroom 1 | 6.489m x 2.750m | 21'3" x 9'0" |
| Bedroom 2 | 4.687m x 2.685m | 15'4'' x 8'10" |
| Total Area | 73.0 sq.m. | 786 sq.ft. |

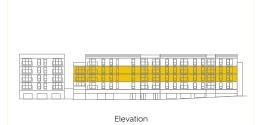
PLOTS 73 & 78 TYPE CQ18

| Kitchen/Living/Dining Room | 6.872m x 3.843m | 22'7" x 12'7" |
|----------------------------|-----------------|---------------|
| Bedroom | 3.797m x 3.412m | 12'5" x 11'2" |
| Total Area | 51.6 sq.m. | 555 sq.ft. |



Some items shown in this key may be subject to change, and positions could vary from those indicated on this floorplan. Please refer to Sales Advisor for details of your selected plot. External finishes, landscaping and configuration may vary from plot to plot. Please refer to Sales Advisor for further details. All dimensions are approximate and should not be used for carpet sizes, appliance spaces or furniture. Furniture not to scale and all positions are indicative. Kitchen layouts are subject to change. We operate a policy of continuous improvement and individual features such as kitchen and bathroom layouts, doors, windows, garages and elevational treatments may vary from time to time. Consequently these particulars should be treated as general guidance only and do not constitute a contract, part of a contract or a warranty.







Second & Third Floors

KEY

 1 Bedroom Apartment
 W

 2 Bedroom Apartment
 •

(CORES A3, A4 & A5)

PLOT 58 TYPE CQ19

| Total Area | 69.4 sq.m. | 747 sq.ft. |
|----------------------------|-----------------|---------------|
| Bedroom 2 | 3.163m x 2.463m | 10'5" x 8'1" |
| Bedroom 1 | 4.050m x 3.423m | 13'3" x 11'3" |
| Kitchen/Living/Dining Room | 7.400m x 4.905m | 24'3" x 16'1 |
| | | |

PLOTS 59, 61 & 79 TYPE CQ4

| Total Area | 72.0 sq.m. | 775 sq.ft. |
|----------------------------|-----------------|----------------|
| Bedroom 2 | 3.885m x 3.278m | 12'9" x 10'9" |
| Bedroom 1 | 5.455m x 2.763m | 17'11" x 9'1" |
| Kitchen/Living/Dining Room | 7.200m x 3.600m | 23'7" x 11'10' |
| | | |

PLOT 60 TYPE CQ4v1

| Kitchen/Living/Dining Room | 6.872m x 3.600m | 22′7″ x 11′10″ |
|----------------------------|-------------------|-------------------|
| Bedroom 1 | 5.455m x 2.763m | 17′11″ x 9′1″ |
| Bedroom 2 | 3.885m x 3.278m | 12'9" × 10'9" |
| Total Area | 70.7 sq.m. | 761 sq.ft. |

PLOT 62 TYPE CQ9

| Kitchen/Living/Dining Room Bedroom | 4.182m x 3.245m | 23'7'' x 12'9" 13'9" x 10'8" |
|---------------------------------------|-----------------|---------------------------------|
| Total Area | 50.2 sq.m. | 540 sq.ft. |

PLOT 63 TYPE CQ55

| Kitchen/Living/Dining Room | 7.200m x 3.367m | 23'7" x 11'1" |
|----------------------------|-----------------|---------------|
| Bedroom | 3.885m x 3.225m | 12'9" x 10'7" |
| Total Area | 48.1 sq.m. | 518 sq.ft. |

PLOT 80 TYPE CQ53

| Kitchen/Living/Dining Room | 5.625m x 4.784m | 18′5″ x 15′8″ |
|----------------------------|-----------------|----------------|
| Bedroom 1 | 4.905m x 2.763m | 16'1" x 9'1" |
| Bedroom 2 | 3.613m x 3.552m | 11'10" x 11'8" |
| Total Area | 74.0 sq.m. | 797 sq.ft. |

PLOT 81 TYPE CQ17

| Kitchen/Living/Dining Room | 5.625m x 4.164m | 18′5″ x 13′8″ |
|----------------------------|-----------------|----------------|
| Bedroom 1 | 6.489m x 2.750m | 21'3" x 9'0" |
| Bedroom 2 | 4.687m x 2.685m | 15'4'' x 8'10" |
| Total Area | 73.0 sq.m. | 786 sq.ft. |

PLOT 82 TYPE CQ18

| Kitchen/Living/Dining Room | 6.872m x 3.843m | 22'7" x 12'7" |
|----------------------------|-----------------|---------------|
| Bedroom | 3.797m x 3.412m | 12'5" x 11'2" |
| Total Area | 51.6 sq.m. | 555 sq.ft. |



Some items shown in this key may be subject to change, and positions could vary from those indicated on this floorplan. Please refer to Sales Advisor for details of your selected plot. External finishes, landscaping and configuration may vary from plot to plot. Please refer to Sales Advisor for further details. All dimensions are approximate and should not be used for carpet sizes, appliance spaces or furniture. Furniture not to scale and all positions are indicative. Kitchen layouts are subject to change. We operate a policy of continuous improvement and individual features such as kitchen and bathroom layouts, doors, windows, garages and elevational treatments may vary from time to time. Consequently these particulars should be treated as general guidance only and do not constitute a contract, part of a contract or a warranty.







KEY

 1 Bedroom Apartment
 W

 2 Bedroom Apartment
 •

(CORES A6 & A7)

PLOT 83 TYPE CQ13

| Bedroom 1 Bedroom 2 | 7.037m x 3.635m 5.947m x 2.750m 4.817m x 2.672m 75.9 sq.m. | 23'1" × 11'11" 19'6" × 9'0" 15'10" × 8'9" 817 sq.ft . |
|------------------------|--|---|
|------------------------|--|---|

PLOT 84 TYPE CQ14v1

| Kitchen/Living/Dining Room | 7.155m x 3.994m | 23'6" x 13'1" |
|----------------------------|-----------------|---------------|
| Bedroom 1 | 3.450m x 3.440m | 11'4" x 11'3" |
| Bedroom 2 | 4.794m x 2.750m | 15'9" x 9'0" |
| Total Area | 74.2 sq.m. | 799 sq.ft. |

PLOT 85 TYPE CQ14

| Bedroom 13.4Bedroom 24.3 | 450m x 3.440m 375m x 2.750m | 23'6" x 13'6 11'4" x 11'3" 14'4" x 9'0" 780 sq.ft. |
|--------------------------|--------------------------------|--|
|--------------------------|--------------------------------|--|

PLOTS 86 & 87 TYPE CQ12

| Kitchen/Living/Dining Room | 6.972m x 3.141m | 22'10" x 10'4" |
|----------------------------|-----------------|----------------|
| Bedroom | 3.887m x 3.463m | 12'9" x 11'4" |
| Total Area | 50.1 sq.m. | 539 sq.ft. |

PLOT 88 TYPE CQ7

| Kitchen/Living/Dining Room | 7.822m x 3.327m | 25'8" x 10'11" |
|----------------------------|-----------------|----------------|
| Bedroom 1 | 4.450m x 2.813m | 14'7" x 9'3" |
| Bedroom 2 | 3.493m x 2.488m | 11′6″ x 8′2″ |
| Total Area | 65.0 sq.m. | 700 sq.ft. |

PLOT 89 TYPE CQ8

| Kitchen/Living/Dining Room | 6.235m x 3.459m | 20′5″ x 11′4″ |
|----------------------------|-----------------|---------------|
| Bedroom 1 | 5.792m x 2.804m | 19'0" x 9'2" |
| Bedroom 2 | 3.492m x 2.413m | 11′5″ x 7′11″ |
| Total Area | 69.0 sq.m. | 743 sq.ft. |

PLOT 114 TYPE CQ6

| Kitchen/Living/Dining Room | 7.415m x 3.695m | 24'4" x 12'1" |
|----------------------------|-----------------|---------------|
| Bedroom | 7.159m x 2.835m | 23'6" x 9'4" |
| Total Area | 60.4 sq.m. | 650 sq.ft. |

PLOT 115 TYPE CQ5

| Kitchen/Living/Dining Room | 6.239m x 3.729m | 20'6" x 12'3" |
|----------------------------|-----------------|---------------|
| Bedroom 1 | 4.165m x 3.220m | 13'8" x 10'7" |
| Bedroom 2 | 3.729m x 3.215m | 12'3" x 10'7" |
| Total Area | 66.1 sq.m. | 711 sq.ft. |

PLOTS 116, 117 & 118 TYPE CQ4

| Kitchen/Living/Dining Room | 7.200m x 3.600m | 23'7" x 11'10" |
|----------------------------|-----------------|----------------|
| Bedroom 1 | 5.455m x 2.763m | 17'11" x 9'1" |
| Bedroom 2 | 3.885m x 3.278m | 12'9" x 10'9" |
| Total Area | 72.0 sq.m. | 775 sq.ft. |

PLOT 119 TYPE CQ10

| Kitchen/Living/Dining Room | 7.219m x 3.635m | 23'8'' x 11'11" |
|----------------------------|-----------------|-----------------|
| Bedroom 1 | 3.648m x 3.305m | 12'0" x 10'10" |
| Bedroom 2 | 5.279m x 2.650m | 17'4" x 8'8" |
| Total Area | 73.5 sq.m. | 791 sq.ft. |

PLOT 120 TYPE CQ11







- KEY
- 1 Bedroom Apartment
 W

 2 Bedroom Apartment
 •

 Fitted Wardrobe Indicates where dimensions
 - are taken from

Some items shown in this key may be subject to change, and positions could vary from those indicated on this floorplan. Please refer to Sales Advisor for details of your selected plot. External finishes, landscaping and configuration may vary from plot to plot. Please refer to Sales Advisor for further details. All dimensions are approximate and should not be used for carpet sizes, appliance spaces or furniture. Furniture not to scale and all positions are indicative. Kitchen layouts are subject to change. We operate a policy of continuous improvement and individual features such as kitchen and bathroom layouts, doors, windows, garages and elevational treatments may vary from time to time. Consequently these particulars should be treated as general guidance only and do not constitute a contract, part of a contract or a warranty.



PLOT 114

TYPE CQ6

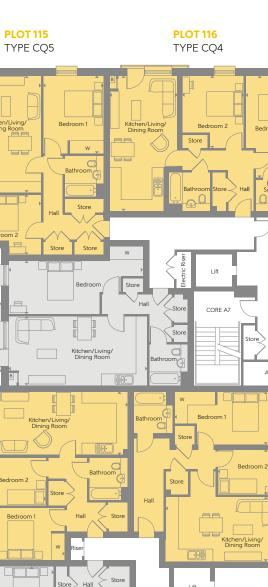
PLOT 88 TYPE CQ7

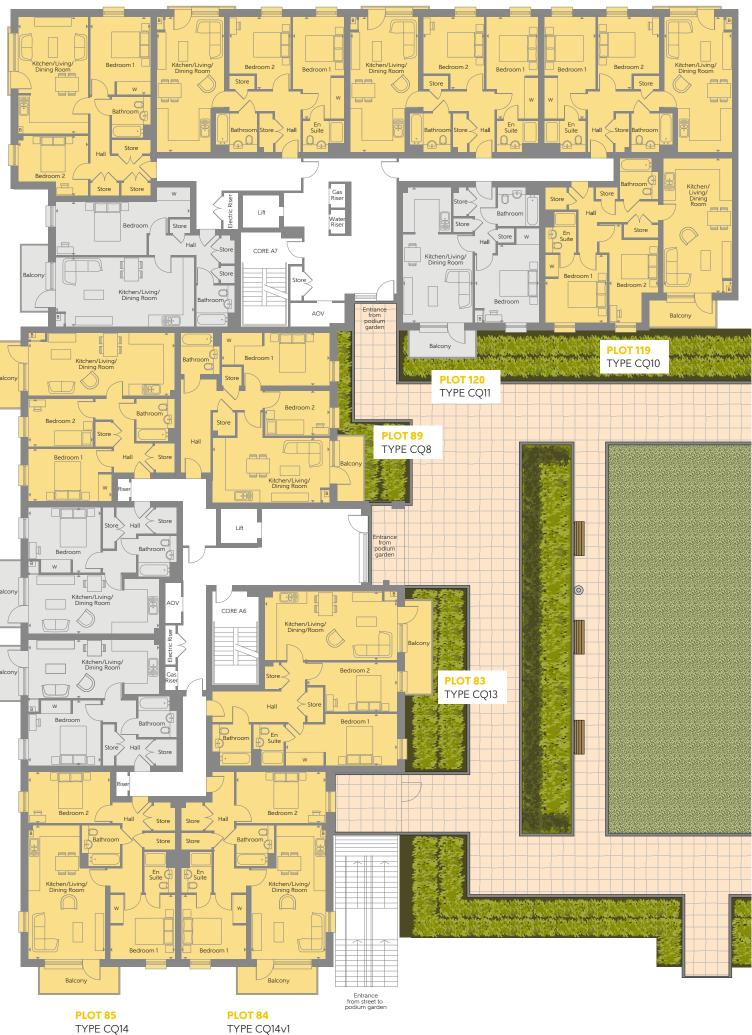
PLOT 87

PLOT 86

TYPE CQ12

TYPE CQ12







PLOT 118 TYPE CQ4

(CORES A6 & A7)

PLOTS 90 & 98 TYPE CQ49

| Kitchen/Living/Dining Room | 7.692m x 3.282m | 25′3″ x 10 |
|----------------------------|-----------------|-------------|
| Bedroom | 4.612m x 2.763m | 15′2″ x 9′1 |
| Total Area | 54.1 sq.m. | 582 sq.ft. |
| | | |

PLOTS 91 & 99 TYPE CQ14v1

| Bedroom 1 Bedroom 2 Total Area | 3.450m x 3.440m 4.794m x 2.750m 74.2 sa.m. | 11'4" × 11'3 15'9" × 9'0 799 sq.ft . |
|--------------------------------------|---|---|
| Kitchen/Living/Dining Room | 7.155m x 3.994m | 23'6" x 13' |
| | | |

PLOTS 92 & 100 TYPE CQ14

| Bedroom 2 Total Area | 4.375m x 2.750m 72.5 sg.m. | 14′4″ × 9′0′ 780 sa.ft . |
|----------------------------|--------------------------------------|------------------------------------|
| Bedroom 1 | 3.450m x 3.440m | 11'4" x 11'3" |
| Kitchen/Living/Dining Room | 7.155m x 4.110m | 23'6" x 13'6 |
| | | |

PLOTS 93, 94, 101 & 102 TYPE CQ12

| Kitchen/Living/Dining Room | 6.972m x 3.141m | 22'10" x 10' |
|----------------------------|-----------------|---------------|
| Bedroom | 3.887m x 3.463m | 12'9" x 11'4' |
| Total Area | 50.1 sq.m. | 539 sq.ft. |

PLOTS 95 & 103 TYPE CQ7

| Total Area | 65.0 sq.m. | 700 sq |
|----------------------------|-----------------|---------|
| Bedroom 2 | 3.493m x 2.488m | 11′6″ x |
| Bedroom 1 | 4.450m x 2.813m | 14′7″ x |
| Kitchen/Living/Dining Room | 7.822m x 3.327m | 25′8″ > |
| | | |

PLOTS 96 & 104 TYPE CQ8

| Total Area | 69.0 sq.m. | 743 sq.ft. |
|----------------------------|-----------------|--------------|
| Bedroom 2 | 3.492m x 2.413m | 11′5″ x 7′11 |
| Bedroom 1 | 5.792m x 2.804m | 19′0″ x 9′2 |
| Kitchen/Living/Dining Room | 6.235m x 3.459m | 20′5″ x 11′ |
| | | |

PLOTS 97 & 105 TYPE CQ50

| Total Area | 50.6 sq.m. | 545 : |
|----------------------------|-----------------|-------|
| Bedroom 1 | 4.742m x 3.220m | 15'7" |
| Kitchen/Living/Dining Room | 7.037m x 3.885m | 23′1″ |

PLOTS 121 & 128 TYPE CQ6

| 60.4 sa.m. | 650 sa |
|-----------------|---------|
| 7.159m x 2.835m | 23′6″ x |
| 7.415m x 3.695m | 24′4″ x |
| | |

PLOTS 122 & 129 TYPE CQ5

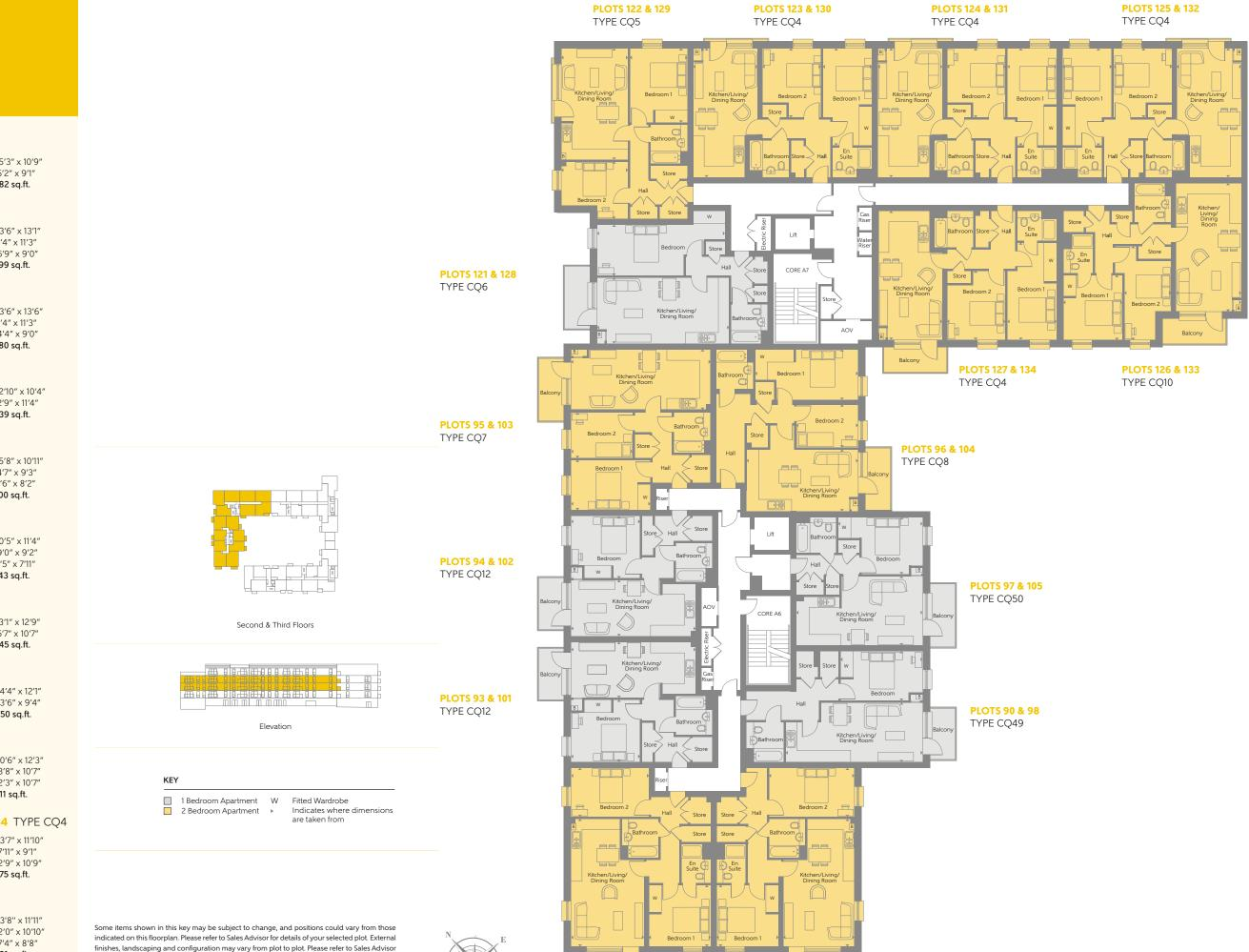
| Total Area | 66.1 sg.m. | 711 sq.ft. |
|----------------------------|-----------------|--------------|
| Bedroom 2 | 3.729m x 3.215m | 12'3" x 10'7 |
| Bedroom 1 | 4.165m x 3.220m | 13'8" x 10'7 |
| Kitchen/Living/Dining Room | 6.239m x 3.729m | 20'6" x 12'3 |
| | | |

PLOTS 123, 124, 125, 127, 130, 131, 132 & 134 TYPE CQ4

| Kitchen/Living/Dining Room | 7.200m x 3.600m | 23'7" x 11'10" |
|----------------------------|-----------------|----------------|
| Bedroom 1 | 5.455m x 2.763m | 17'11" x 9'1" |
| Bedroom 2 | 3.885m x 3.278m | 12'9" x 10'9" |
| Total Area | 72.0 sq.m. | 775 sq.ft. |

PLOTS 126 & 133 TYPE CQ10

| Kitchen/Living/Dining Room | 7.219m x 3.635m | 23'8'' x 11′11″ |
|----------------------------|-------------------|-------------------|
| Bedroom 1 | 3.648m x 3.305m | 12′0″ x 10′10″ |
| Bedroom 2 | 5.279m x 2.650m | 17'4" × 8'8" |
| Total Area | 73.5 sq.m. | 791 sq.ft. |



finishes, landscaping and configuration may vary from plot to plot. Please refer to Sales Advisor for further details. All dimensions are approximate and should not be used for carpet sizes, appliance spaces or furniture. Furniture not to scale and all positions are indicative. Kitchen layouts are subject to change. We operate a policy of continuous improvement and individual features such as kitchen and bathroom layouts, doors, windows, garages and elevational treatments may vary from time to time. Consequently these particulars should be treated as general guidance only and do not constitute a contract, part of a contract or a warranty.





Balcony

PLOT 91 & 99 TYPE CQ14∨1

Balcon

(CORES A6 & A7)

PLOT 106 TYPE CQ49

| Kitchen/Living/Dining Room | 7.692m x 3.282m | 25′3″ × 10′9″ |
|----------------------------|-------------------|--------------------|
| Bedroom | 4.612m x 2.763m | 15′2″ × 9′1″ |
| Total Area | 54.1 sq.m. | 582 sq.ft. |
| PLOT 107 TYPE CQ14v1 | l | |
| Kitchen/Living/Dining Room | 7.155m x 3.994m | 23'6" × 13'1" |
| Bedroom 1 | 3.450m x 3.440m | 11'4" × 11'3" |
| Bedroom 2 | 4.794m x 2.750m | 15'9" × 9'0" |
| Total Area | 74.2 sq.m. | 799 sq.ft . |

PLOT 108 TYPE CQ14

| Kitchen/Living/Dining Room | 7.155m x 4.110m | 23′6″ × 13′6 |
|----------------------------|-------------------|--------------------|
| Bedroom 1 | 3.450m x 3.440m | 11′4″ × 11′3″ |
| Bedroom 2 | 4.375m x 2.750m | 14′4″ × 9′0″ |
| Total Area | 72.5 sg.m. | 780 sq.ft . |

PLOTS 109 & 110 TYPE CQ12

| Kitchen/Living/Dining Room | 6.972m x 3.141m | 22'10" x 10'4" |
|----------------------------|-----------------|----------------|
| Bedroom | 3.887m x 3.463m | 12'9" x 11'4" |
| Total Area | 50.1 sq.m. | 539 sq.ft. |

PLOT 111 TYPE CQ7

| Kitchen/Living/Dining Room Bedroom 1 Bedroom 2 Total Area | 7.822m x 3.327m 4.450m x 2.813m 3.493m x 2.488m 65.0 sg.m. | 25'8" x 10'11" 14'7" x 9'3" 11'6" x 8'2" 700 sq.ft . |
|---|---|--|
| Total Area | 65.0 sq.m. | 700 sq.ft. |
| | | |

PLOT 112 TYPE CQ8

| Kitchen/Living/Dining Room | 6.235m x 3.459m | 20'5" x 11'4" |
|----------------------------|-----------------|---------------|
| Bedroom 1 | 5.792m x 2.804m | 19'0" x 9'2" |
| Bedroom 2 | 3.492m x 2.413m | 11′5″ x 7′11″ |
| Total Area | 69.0 sq.m. | 743 sq.ft. |

PLOT 113 TYPE CQ50

| Kitchen/Living/Dining Room | 7.037m x 3.885m | 23'1" x 12'9" |
|----------------------------|-----------------|---------------|
| Bedroom | 4.742m x 3.220m | 15'7" x 10'7" |
| Total Area | 50.6 sq.m. | 545 sq.ft. |

PLOT 135 TYPE CQ6

| Kitchen/Living/Dining Room | 7.415m x 3.695m | 24'4" x 12'1" |
|----------------------------|-----------------|---------------|
| Bedroom | 7.159m x 2.835m | 23'6" x 9'4" |
| Total Area | 60.4 sq.m. | 650 sq.ft. |

PLOT 136 TYPE CQ5

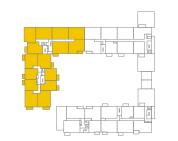
| Kitchen/Living/Dining Room Bedroom 1 | 6.239m x 3.729m 4.165m x 3.220m | 20'6" x 12'3" 13'8" x 10'7" |
|---|------------------------------------|--------------------------------|
| Bedroom 2 | 3.729m x 3.215m | 12'3" x 10'7" |
| Total Area | 66.1 sq.m. | 711 sq.ft. |

PLOTS 137, 138, 139 & 141 TYPE CQ4

| Kitchen/Living/Dining Room | 7.200m x 3.600m | 23'7" x 11'10" |
|----------------------------|-----------------|----------------|
| Bedroom 1 | 5.455m x 2.763m | 17'11" x 9'1" |
| Bedroom 2 | 3.885m x 3.278m | 12'9" x 10'9" |
| Total Area | 72.0 sq.m. | 775 sq.ft. |

PLOT 140 TYPE CQ10

| Bedroom 13Bedroom 25 | 3.648m x 3.305m 5.279m x 2.650m | 23'8'' x 11'11" 12'0" x 10'10" 17'4" x 8'8" 791 sq.ft . |
|----------------------|------------------------------------|---|
|----------------------|------------------------------------|---|





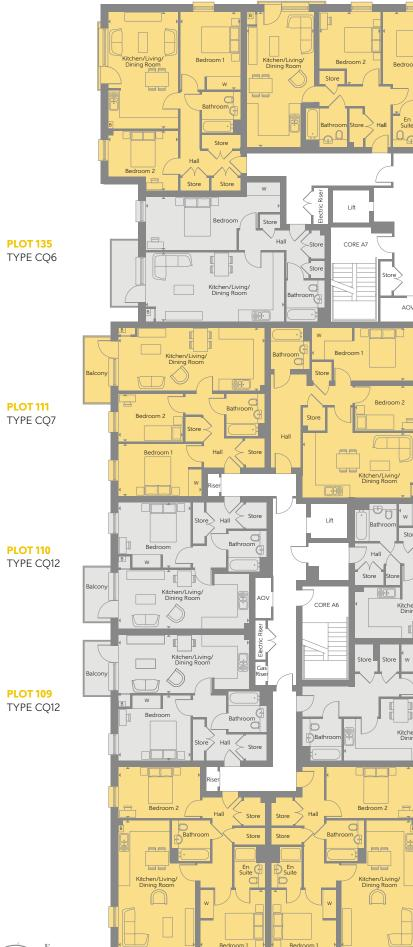


KEY

- 1 Bedroom Apartment
 W

 2 Bedroom Apartment
 •

 Fitted Wardrobe Indicates where dimensions are taken from
- Some items shown in this key may be subject to change, and positions could vary from those indicated on this floorplan. Please refer to Sales Advisor for details of your selected plot. External finishes, landscaping and configuration may vary from plot to plot. Please refer to Sales Advisor for further details. All dimensions are approximate and should not be used for carpet sizes, appliance spaces or furniture. Furniture not to scale and all positions are indicative. Kitchen layouts are subject to change. We operate a policy of continuous improvement and individual features such as kitchen and bathroom layouts, doors, windows, garages and elevational treatments may vary from time to time. Consequently these particulars should be treated as general guidance only and do not constitute a contract, part of a contract or a warranty.



PLOT 136

TYPE CQ5

PLOT 137

TYPE CQ4





Balcony

PLOT 107 TYPE CQ14V1

Balcon

PLOT 138 TYPE CQ4

PLOT 139 TYPE CQ4



TYPE CQ4

TYPE CQ10





INTRODUCING OUR COLLECTION OF 1 AND 2 BEDROOM APARTMENTS PLOTS 142 - 176

BANWELL APARTMENTS



BANWELL APARTMENTS

PLOT 142 TYPE CQ23

| Kitchen/Living/Dining Room | 6.902m x 3.050m | 22'8" x 10'0" |
|----------------------------|-------------------|-------------------|
| Bedroom 1 | 5.308m x 2.914m | 17'5" x 9'7" |
| Bedroom 2 | 4.059m x 2.850m | 13'4" x 9'4" |
| Total Area | 72.9 sq.m. | 785 sq.ft. |
| PLOT 143 TYPE CQ22 | | |
| Kitchen/Living/Dining Room | 6.550m x 3.885m | 21′6″ x 12′9″ |
| Bedroom | 4.412m x 3.159m | 14′6″ x 10′4″ |
| Total Area | 53.2 sq.m. | 573 sq.ft. |
| PLOT 144 TYPE CQ4v3 | 3 | |
| Kitchen/Living/Dining Room | 7.000m x 3.600m | 23'0" × 11'10" |
| Bedroom 1 | 5.455m x 2.763m | 17'11" × 9'1" |
| Bedroom 2 | 3.880m x 3.278m | 12'9" × 10'9" |
| Total Area | 71.3 sq.m. | 767 sq.ft. |

PLOTS 145 & 149 TYPE CQ4

| Kitchen/Living/Dining Room | 7.200m x 3.600m | 23′7″ x 11′10″ |
|----------------------------|-------------------|--------------------|
| Bedroom 1 | 5.455m x 2.763m | 17′11″ x 9′1″ |
| Bedroom 2 | 3.885m x 3.278m | 12'9" × 10'9" |
| Total Area | 72.0 sq.m. | 775 sq.ft . |

PLOT 146 TYPE CQ21

| Total Area | 52.7 sq.m. | 567 sq.ft. |
|----------------------------|-----------------|--------------|
| Bedroom | 4.198m x 2.977m | 13'9" x 9'9 |
| Kitchen/Living/Dining Room | 5.682m x 4.794m | 18'8" x 15'9 |

PLOT 147 TYPE CQ20

| Kitchen/Living/Dining Room | 6.055m x 3.945m | 19'10" x 12'1 |
|----------------------------|------------------|----------------|
| Bedroom 1 | 4.196m x 3.707m | 13'9" x 12'2' |
| Bedroom 2 | 3.945m x 3.533m | 12'11" x 11'7" |
| Total Area | 73.1 sa m | 787 sq ft |
| Total Area | 73.1 sq.m. | 787 sq.ft. |

PLOT 148 TYPE CQ4v2

| Kitchen/Living/Dining Room | 6.862m x 3.600m | 22'6" x 11'10" |
|----------------------------|-----------------|----------------|
| Bedroom 1 | 5.455m x 2.763m | 17'11" x 9'1" |
| Bedroom 2 | 3.880m x 3.278m | 12'9" x 10'9" |
| Total Area | 70.7 sq.m. | 761 sq.ft. |

PLOT 150 TYPE CQ24

| Bedroom 13.1Bedroom 23.2 | 593m x 3.471m 463m x 2.413m | 24'5" x 12'9" 11'9" x 11'5" 11'4" x 7'11" 700 sq.ft . |
|--------------------------|--------------------------------|---|
|--------------------------|--------------------------------|---|



Some items shown in this key may be subject to change, and positions could vary from those indicated on this floorplan. Please refer to Sales Advisor for details of your selected plot. External finishes, landscaping and configuration may vary from plot to plot. Please refer to Sales Advisor for further details. All dimensions are approximate and should not be used for carpet sizes, appliance spaces or furniture. Furniture not to scale and all positions are indicative. Kitchen layouts are subject to change. We operate a policy of continuous improvement and individual features such as kitchen and bathroom layouts, doors, windows, garages and elevational treatments may vary from time to time. Consequently these particulars should be treated as general guidance only and do not constitute a contract, part of a contract or a warranty.







PLOT 142 TYPE CQ23



1 Bedroom Apartment
 2 Bedroom Apartment

BANWELL APARTMENTS

PLOTS 151 & 160 TYPE CQ23

| | • | |
|--|---|--|
| Kitchen/Living/Dining Room Bedroom 1 Bedroom 2 Total Area | 6.902m x 3.050m 5.308m x 2.914m 4.059m x 2.850m 72.9 sq.m . | 22'8" × 10'0" 17'5" × 9'7" 13'4" × 9'4" 785 sq.ft . |
| PLOTS 152 & 161 TYPE | CQ22 | |
| Kitchen/Living/Dining Room Bedroom Total Area | 6.550m x 3.885m 4.412m x 3.159m 53.2 sq.m. | 21'6" × 12'9" 14'6" × 10'4" 573 sq.ft . |
| PLOTS 153 & 162 TYPE | CQ4v3 | |
| Kitchen/Living/Dining Room Bedroom 1 Bedroom 2 Total Area | 7.000m x 3.600m 5.455m x 2.763m 3.880m x 3.278m 71.3 sq.m. | 23'0" × 11'10" 17'11" × 9'1" 12'9" × 10'9" 767 sq.ft . |
| PLOTS 154, 158, 163 & 1 | 67 TYPE CQ4 | |
| | | |

| Total Area | 72.0 sq.m. | 775 sq.ft. |
|----------------------------|-----------------|----------------|
| Bedroom 2 | 3.885m x 3.278m | 12'9" x 10'9" |
| Bedroom 1 | 5.455m x 2.763m | 17'11" x 9'1" |
| Kitchen/Living/Dining Room | 7.200m x 3.600m | 23'7" x 11'10" |

PLOTS 155 & 164 TYPE CQ21

| Kitchen/Living/Dining Room | 5.682m x 4.794m | 18'8" x 15'9" |
|----------------------------|-----------------|---------------|
| Bedroom | 4.198m x 2.977m | 13'9" x 9'9" |
| Total Area | 52.7 sq.m. | 567 sq.ft. |

PLOTS 156 & 165 TYPE CQ20

| Kitchen/Living/Dining Room | 6.055m x 3.945m | 19'10" x 12'11" |
|----------------------------|-----------------|-----------------|
| Bedroom 1 | 4.196m x 3.707m | 13'9" x 12'2" |
| Bedroom 2 | 3.945m x 3.533m | 12'11" x 11'7" |
| Total Area | 73.1 sq.m. | 787 sq.ft. |

PLOTS 157 & 166 TYPE CQ4v2

| Kitchen/Living/Dining Room | 6.862m x 3.600m | 22'6" x 11'10" |
|----------------------------|-----------------|----------------|
| Bedroom 1 | 5.455m x 2.763m | 17'11" x 9'1" |
| Bedroom 2 | 3.880m x 3.278m | 12'9" x 10'9" |
| Total Area | 70.7 sq.m. | 761 sq.ft. |

PLOTS 159 & 168 TYPE CQ24

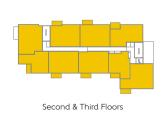
| Kitchen/Living/Dining Room | 7.446m x 3.886m | 24'5" x 12'9" |
|----------------------------|-------------------|--------------------|
| Bedroom 1 | 3.593m x 3.471m | 11'9" x 11'5" |
| Bedroom 2 | 3.463m x 2.413m | 11′4″ × 7′11″ |
| Total Area | 65.0 sq.m. | 700 sq.ft . |



Some items shown in this key may be subject to change, and positions could vary from those indicated on this floorplan. Please refer to Sales Advisor for details of your selected plot. External finishes, landscaping and configuration may vary from plot to plot. Please refer to Sales Advisor for further details. All dimensions are approximate and should not be used for carpet sizes, appliance spaces or furniture. Furniture not to scale and all positions are indicative. Kitchen layouts are subject to change. We operate a policy of continuous improvement and individual features such as kitchen and bathroom layouts, doors, windows, garages and elevational treatments may vary from time to time. Consequently these particulars should be treated as general guidance only and do not constitute a contract, part of a contract or a warranty.







KEY

1 Bedroom Apartment
 2 Bedroom Apartment

BANWELL APARTMENTS

PLOT 169 TYPE CQ44

| • | | |
|---|--|--|
| Kitchen/Living/Dining Room Bedroom Total Area | 6.550m x 5.849m 5.595m x 2.853m 59.1 sq.m. | 21′6″ x 19′2″ 18′4″ x 9'4'' 636 sq.ft . |
| PLOT 170 TYPE CQ4v3 | | |
| Kitchen/Living/Dining Room Bedroom 1 Bedroom 2 Total Area | 7.000m x 3.600m 5.455m x 2.763m 3.880m x 3.278m 71.3 sq.m. | 23'0" x 11'10" 17'11" x 9'1" 12'9" x 10'9" 767 sq.ft . |
| PLOTS 171 & 175 TYPE | CO4 | |

| Kitchen/Living/Dining Room Bedroom 1 Bedroom 2 Total Area | 5.455m x 2.763m 3.885m x 3.278m | 23'7" x 11'10 17'11" x 9'1" 12'9" x 10'9' 775 sq ft |
|--|------------------------------------|---|
| Total Area | 72.0 sq.m. | 775 sq.ft. |

PLOT 172 TYPE CQ21

| Kitchen/Living/Dining Room | 5.682m x 4.794m | 18′8″ × 15′9″ |
|----------------------------|-------------------|--------------------|
| Bedroom | 4.198m x 2.977m | 13′9″ × 9′9″ |
| Total Area | 52.7 sq.m. | 567 sq.ft . |

PLOT 173 TYPE CQ20

| Kitchen/Living/Dining Room | 6.055m x 3.945m | 19′10″ x 12′ |
|----------------------------|-----------------|----------------|
| Bedroom 1 | 4.196m x 3.707m | 13′9″ x 12′2 |
| Bedroom 2 | 3.945m x 3.533m | 12′11″ x 11′7′ |
| Total Area | 73.1 sq.m. | 787 sq.ft. |

PLOT 174 TYPE CQ4v2

| Bedroom 1 Bedroom 2 Total Area | 5.455m x 2.763m 3.880m x 3.278m 70.7 sq.m. | 22'6" x 11'10' 17'11" x 9'1" 12'9" x 10'9" 761 sq.ft . |
|--------------------------------------|---|---|
| | C 0 C 0 0 C 0 0 | 2216# 11/10 |
| | Bedroom 2 | Bedroom 1 5.455m x 2.763m Bedroom 2 3.880m x 3.278m |

PLOT 175 TYPE CQ24

| Kitchen/Living/Dining Room | 7.446m x 3.886m | 24'5" x 12'9" |
|----------------------------|-----------------|---------------|
| Bedroom 1 | 3.593m x 3.471m | 11'9" x 11'5" |
| Bedroom 2 | 3.463m x 2.413m | 11'4" x 7'11" |
| Total Area | 65.0 sq.m. | 700 sq.ft. |



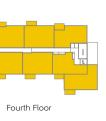
Some items shown in this key may be subject to change, and positions could vary from those indicated on this floorplan. Please refer to Sales Advisor for details of your selected plot. External finishes, landscaping and configuration may vary from plot to plot. Please refer to Sales Advisor for further details. All dimensions are approximate and should not be used for carpet sizes, appliance spaces or furniture. Furniture not to scale and all positions are indicative. Kitchen layouts are subject to change. We operate a policy of continuous improvement and individual features such as kitchen and bathroom layouts, doors, windows, garages and elevational treatments may vary from time to time. Consequently these particulars should be treated as general guidance only and do not constitute a contract, part of a contract or a warranty.











KEY

1 Bedroom Apartment
 2 Bedroom Apartment



<u>CLYDE</u> <u>APARTMENTS</u>

INTRODUCING OUR COLLECTION OF 1 AND 2 BEDROOM APARTMENTS PLOTS 177 - 191

CLYDE APARTMENTS

PLOTS 177, 181, 182, 186, 187 & 191 TYPE CQ40

| Kitchen/Living/Dining Room Bedroom 1 Bedroom 2 Total Area | 7.446m x 3.702m 3.751m x 3.363m 3.751m x 2.305m 64.8 sg.m. | 24′5″ x 12′2″ 12′4″ x 11′0″ 12′4″ x 7′7″ 698 sg.ft. |
|---|--|--|
| IotarAica | 04.0 39.111. | 000 34.11. |
| PLOTS 178, 183 & 188 | TYPE CQ41 | |
| Kitchen/Living/Dining Room Bedroom Total Area | 5.700m x 5.223m 3.685m x 3.286m 50.6 sq.m. | 18′8″ × 17′2″ 12′1″ × 10′9″ 545 sq.ft . |
| PLOTS 179, 184 & 189 | TYPE CQ42 | |
| Kitchen/Living/Dining Room Bedroom Total Area | 8.988m x 3.505m 4.095m x 3.625m 64.2 sq.m . | 29'6" × 11'6" 13'5" × 11'11" 691 sq.ft. |
| | | |

PLOTS 180, 185 & 190 TYPE CQ43

| Kitchen/Living/Dining Room Bedroom 1 | 6.127m x 4.985m 4.150m x 4.105m | 20'1" x 16'4" 13'7" x 13'6" |
|---|------------------------------------|--------------------------------|
| Bedroom 2 | 4.985m x 2.900m | 137 x 136 16'4" x 9'6" |
| Total Area | 83.8 sq.m. | 902 sq.ft. |



Some items shown in this key may be subject to change, and positions could vary from those indicated on this floorplan. Please refer to Sales Advisor for details of your selected plot. External finishes, landscaping and configuration may vary from plot to plot. Please refer to Sales Advisor for further details. All dimensions are approximate and should not be used for carpet sizes, appliance spaces or furniture. Furniture not to scale and all positions are indicative. Kitchen layouts are subject to change. We operate a policy of continuous improvement and individual features such as kitchen and bathroom layouts, doors, windows, garages and elevational treatments may vary from time to time. Consequently these particulars should be treated as general guidance only and do not constitute a contract, part of a contract or a warranty.









KEY

 1 Bedroom Apartment
 W

 2 Bedroom Apartment
 •

EDEN APARTMENTS

INTRODUCING OUR COLLECTION OF 2 BEDROOM APARTMENTS PLOTS 218 - 234

to here or

5



EDEN APARTMENTS

Levels 1 & 2

PLOTS 218 & 224 TYPE CQ29

| Bedroom 1 Bedroom 2 | 5.157m x 4.375m 4.355m x 3.464m 4.683m x 2.751m 72.0 sq.m. | 16'11" x 14'4" 14'3" x 11'4" 15'4" x 9'0" 775 sq.ft. |
|------------------------|--|--|
|------------------------|--|--|

PLOTS 219 & 225 TYPE CQ28

| Total Area | 63.3 sq.m. | 681 sq.ft. |
|----------------------------|-----------------|---------------|
| Bedroom 2 | 3.233m x 2.613m | 10'7" x 8'7" |
| Bedroom 1 | 4.597m x 2.850m | 15'1" x 9'4" |
| Kitchen/Living/Dining Room | 4.885m x 4.597m | 16′0″ x 15′1″ |
| | | |

PLOTS 220 & 226 TYPE CQ30

| Kitchen/ Dining Room | 3.890m x 3.005m | 12′9″ x 9'10'' |
|----------------------|-------------------|--------------------|
| Living Room | 3.750m x 3.647m | 12′4″ x 12'0" |
| Bedroom 1 | 5.700m x 2.780m | 18'8" x 9'1" |
| Bedroom 2 | 4.162m x 2.813m | 13'8" x 9'3" |
| Total Area | 76.9 sq.m. | 828 sq.ft . |

PLOTS 221 & 227 TYPE CQ31

| Kitchen | 4.117m x 2.176m | 13'6" x 7'2" |
|--------------------|-----------------|---------------|
| Living/Dining Room | 4.409m x 3.742m | 14'6" x 12'3" |
| Bedroom 1 | 3.855m x 3.395m | 12'8" x 11'2" |
| Bedroom 2 | 3.318m x 2.639m | 10'11" x 8'8" |
| Total Area | 63.0 sq.m. | 678 sq.ft. |

PLOTS 222 & 228 TYPE CQ32

| 6.000m x 3.950m | 19'8" x 13'0" |
|-----------------|------------------------------------|
| 3.763m x 3.345m | 12'4" x 11'0" |
| 3.395m x 2.305m | 11'2" x 7'7" |
| 63.4 sq.m. | 682 sq.ft. |
| | 3.763m x 3.345m 3.395m x 2.305m |

PLOTS 223 & 229 TYPE CQ33

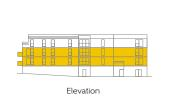
| Kitchen/Living/Dining Room | 6.627m x 4.332m | 21'9" x 14'3" |
|----------------------------|-----------------|---------------|
| Bedroom 1 | 4.650m x 2.683m | 15'3" x 8'10" |
| Bedroom 2 | 3.794m x 3.563m | 12′5″ x 11′8″ |
| Total Area | 73.1 sq.m. | 787 sq.ft. |



PLOTS 219 & 225 TYPE CQ28 **PLOTS 218 & 224** TYPE CQ29

Some items shown in this key may be subject to change, and positions could vary from those indicated on this floorplan. Please refer to Sales Advisor for details of your selected plot. External finishes, landscaping and configuration may vary from plot to plot. Please refer to Sales Advisor for further details. All dimensions are approximate and should not be used for carpet sizes, appliance spaces or furniture. Furniture not to scale and all positions are indicative. **Kitchen layouts are subject to change**. We operate a policy of continuous improvement and individual features such as kitchen and bathroom layouts, doors, windows, garages and elevational treatments may vary from time to time. Consequently these particulars should be treated as general guidance only and do not constitute a contract, part of a contract or a warranty.









 1 Bedroom Apartment
 W

 2 Bedroom Apartment
 •

EDEN APARTMENTS

Level 3

PLOT 230 TYPE CQ29

| Kitchen/Living/Dining Room Bedroom 1 | 5.157m x 4.375m 4.355m x 3.464m | 16′11″ x 14′4″ 14′3″ x 11′4″ |
|---|------------------------------------|---------------------------------|
| Bedroom 2 | 4.683m x 2.751m | 15'4" x 9'0" |
| Total Area | 72.0 sq.m. | 775 sq.ft. |

PLOT 231 TYPE CQ45

| Kitchen/Living/Dining Room | 9.502m x 3.103m | 31'2" x 10'2" |
|----------------------------|-----------------|---------------|
| Bedroom 1 | 4.263m x 2.750m | 14'0" x 9'0" |
| Bedroom 2 | 3.205m x 2.388m | 10'6" x 7'10' |
| Total Area | 66.2 sq.m. | 713 sq.ft. |

PLOT 232 TYPE CQ46

| Kitchen/Living/Dining Room | 6.154m x 5.509m | 20'2" x 18'1" |
|----------------------------|-------------------|-------------------|
| Bedroom 1 | 6.000m x 2.804m | 19'8" x 9'2" |
| Bedroom 2 | 4.843m x 2.845m | 15'11" x 9'4" |
| Total Area | 70.4 sq.m. | 758 sq.ft. |

PLOT 233 TYPE CQ32

| Bedroom 1 Bedroom 2 | 6.000m x 3.950m 3.763m x 3.345m 3.395m x 2.305m 63.4 sg.m. | 19'8" x 13'0 12'4" x 11'0 11'2" x 7'7" 682 sq.ft. |
|------------------------|---|--|
|------------------------|---|--|

PLOT 234 TYPE CQ33

| Kitchen/Living/Dining Room | 6.627m x 4.332m | 21′9″ x 14′3″ |
|----------------------------|-------------------|--------------------|
| Bedroom 1 | 4.650m x 2.683m | 15′3″ x 8′10″ |
| Bedroom 2 | 3.794m x 3.563m | 12'5" x 11'8" |
| Total Area | 73.1 sg.m. | 787 sq.ft . |



PLOT 231 TYPE CQ45 **PLOT 230** TYPE CQ29

Some items shown in this key may be subject to change, and positions could vary from those indicated on this floorplan. Please refer to Sales Advisor for details of your selected plot. External finishes, landscaping and configuration may vary from plot to plot. Please refer to Sales Advisor for further details. All dimensions are approximate and should not be used for carpet sizes, appliance spaces or furniture. Furniture not to scale and all positions are indicative. **Kitchen layouts are subject to change**. We operate a policy of continuous improvement and individual features such as kitchen and bathroom layouts, doors, windows, garages and elevational treatments may vary from time to time. Consequently these particulars should be treated as general guidance only and do not constitute a contract, part of a contract or a warranty.







KEY

 1 Bedroom Apartment
 W
 Fitted Wardrobe

 2 Bedroom Apartment
 Indicates where of

Fitted Wardrobe Indicates where dimensions are taken from

Third Floor

63

FENHAM APARTMENTS

INTRODUCING OUR COLLECTION OF 2 BEDROOM APARTMENTS PLOTS 235 - 258



FENHAM APARTMENTS

PLOTS 235, 241, 247 & 253 TYPE CQ4v3

| Kitchen/Living/Dining Room Bedroom 1 Bedroom 2 Total Area | 7.000m x 3.600m 5.455m x 2.763m 3.880m x 3.278m 71.3 sg.m. | 23'0" × 11'10" 17'11" × 9'1" 12'9" × 10'9" 767 sq.ft . |
|---|--|--|
| Total Area | 71.3 sq.m. | 767 sq.ft. |
| | | |

PLOTS 236, 242, 248 & 254 TYPE CQ25

| Kitchen/Living/Dining Room | 5.135m x 4.634m | 16'10" x 15'2" |
|----------------------------|-----------------|----------------|
| Bedroom 1 | 3.550m x 3.529m | 11'8" x 11'7" |
| Bedroom 2 | 3.885m x 2.710m | 12'9" x 8'11" |
| Total Area | 66.4 sq.m. | 715 sq.ft. |

PLOTS 237, 238, 243, 244, 249, 250, 255 & 256

TYPE CQ4

| Bedroom 1 Bedroom 2 | 7.200m x 3.600m 5.455m x 2.763m 3.885m x 3.278m 72 0 sg m | 23'7" × 11'10" 17'11" × 9'1" 12'9" × 10'9" 775 sq ft |
|------------------------|---|--|
| Total Area | 72.0 sq.m. | 775 sq.ft. |

PLOTS 239, 245, 251 & 257 TYPE CQ26

| Kitchen/Living/Dining Room | 5.293m x 4.962m | 17′4″ x 16′3 |
|----------------------------|-------------------|-------------------|
| Bedroom 1 | 4.348m x 2.895m | 14′3″ x 9′6′ |
| Bedroom 2 | 3.637m x 2.563m | 11′11″ x 8′5″ |
| Total Area | 64.5 sq.m. | 694 sq.ft. |

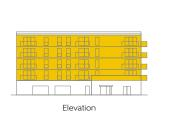
PLOTS 240, 246, 252 & 258 TYPE CQ27

| Kitchen/Living/Dining Room | 6.475m x 4.969m | 21′3″ x 16′4″ |
|----------------------------|-------------------|-------------------|
| Bedroom 1 | 3.734m x 3.160m | 12′3″ x 10′4″ |
| Bedroom 2 | 3.160m x 2.506m | 10'4" x 8'3" |
| Total Area | 63.6 sq.m. | 685 sq.ft. |



Some items shown in this key may be subject to change, and positions could vary from those indicated on this floorplan. Please refer to Sales Advisor for details of your selected plot. External finishes, landscaping and configuration may vary from plot to plot. Please refer to Sales Advisor for further details. All dimensions are approximate and should not be used for carpet sizes, appliance spaces or furniture. Furniture not to scale and all positions are indicative. Kitchen layouts are subject to change. We operate a policy of continuous improvement and individual features such as kitchen and bathroom layouts, doors, windows, garages and elevational treatments may vary from time to time. Consequently these particulars should be treated as general guidance only and do not constitute a contract, part of a contract or a warranty.





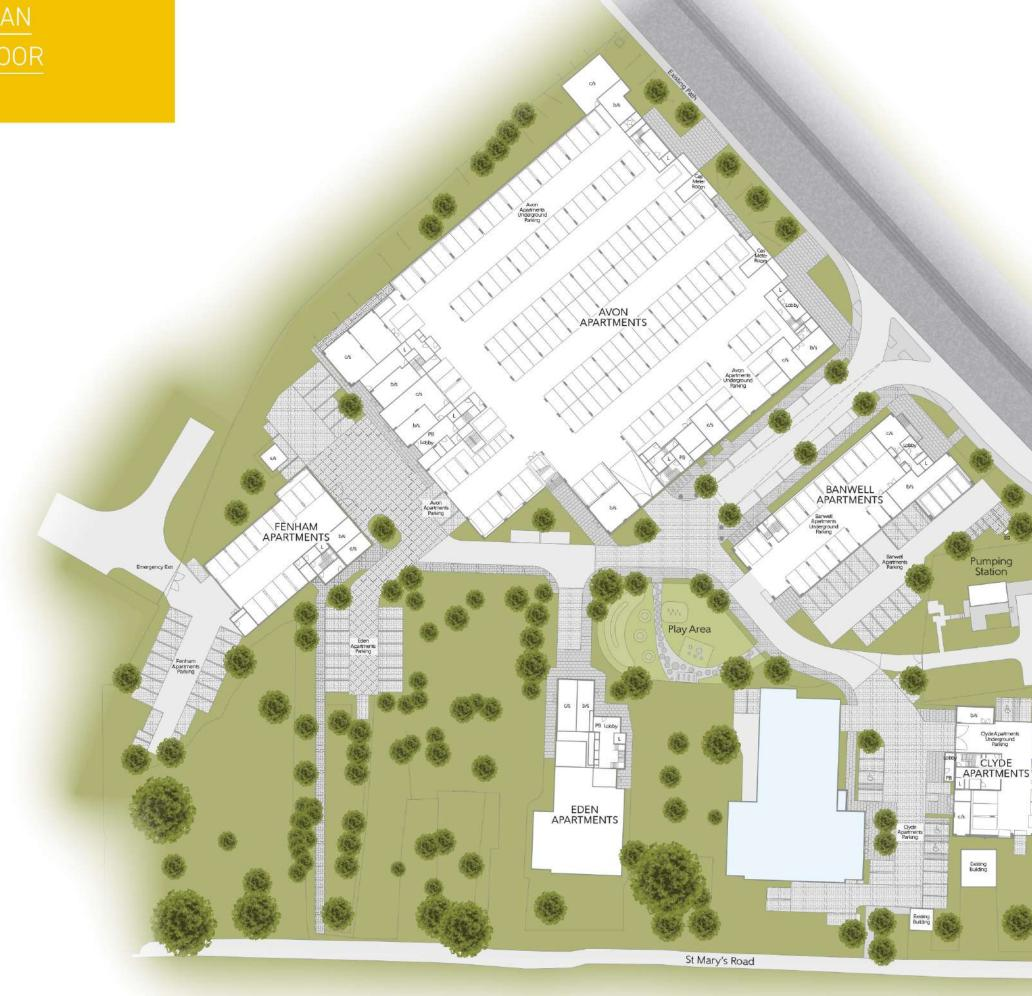


KEY

 1 Bedroom Apartment
 W

 2 Bedroom Apartment
 •

PARKING PLAN GROUND FLOOR



Please refer to Sales Advisor for details of your selected plot. External finishes, landscaping and configuration may vary from plot to plot. Please refer to Sales Advisor for further details. All dimensions are approximate and should not be used for carpet sizes, appliance spaces or furniture. Furniture not to scale and all positions are indicative. Kitchen layouts are subject to change. We operate a policy of continuous improvement and individual features such as kitchen and bathroom layouts, doors, windows, garages and elevational treatments may vary from time to time. Consequently these particulars should be treated as general guidance only and do not constitute a contract, part of a contract or a warranty. Key to plan: s/s Sub Station, c/s Cycle Store, b/s Bin Store, gg Gas Governor, L Lift, PB Post Boxes.



A REPUTATION BUILT ON SOLID FOUNDATIONS

BELLWAY LONDON HAS BEEN BUILDING EXCEPTIONAL QUALITY NEW HOMES THROUGHOUT THE UK FOR OVER 75 YEARS, CREATING OUTSTANDING **PROPERTIES IN DESIRABLE LOCATIONS**

Bellway London has earned a strong reputation for high standards of design, build quality and customer service. From the location of the site, to the design of the home, to the materials selected, we ensure that our impeccable attention to detail is at the forefront of our build process.

We create developments which foster strong communities and integrate seamlessly with the local area. Each year, Bellway London commits to supporting education initiatives, providing transport and highways improvements, healthcare facilities and preserving - as well as creating open spaces for everyone to enjoy.

Our high standards are reflected in our dedication to customer service and we believe that the process of buying and owning a Bellway London home is a pleasurable and straightforward one. Having the knowledge, support and advice from a committed Bellway London team member will ensure your home-buying experience is seamless and rewarding, at every step of the way.

Bellway London abides by the New Homes Quality Code, an independent industry code established to champion quality new homes and deliver better outcomes for consumers.





Each home is quality checked by our site managers and sales advisors, after which we invite our customers to a pre-occupation visit. These personalised visits provide a valuable opportunity for homeowners to understand the various running aspects of their new home. On the move-in day our site and sales personnel will be there to ensure that the move-in is achieved as smoothly as possible.

Providing high levels of customer occur and where this happens, it has always been our intention to minimise inconvenience and

10 Th

70

OUR PASSION FOR GREAT CUSTOMER CARE

FROM THE FIRST DAY YOU VISIT ONE OF OUR SALES CENTRES TO THE DAY YOU MOVE IN, WE AIM TO PROVIDE A LEVEL OF SERVICE AND AFTER-SALES CARE THAT IS SECOND TO NONE

care and building quality homes is our main priority. However, we are aware that errors do sometimes resolve any outstanding issues at the earliest opportunity. In managing

this process we have after sales support that is specifically tasked to respond to all customer enquiries. We have a 24 hour emergency helpline and provide a comprehensive information pack that details the working aspects of a new home. Our homes come with a 10-year NHBC Buildmark policy which includes deposit protection from exchange of contracts, a two-year builder warranty from legal completion, and then eight years of structural defects insurance cover.*

We are confident that our approach to building and selling new homes coupled with our Customer Care programme will provide you with many years of enjoyment in your new home.

*For more details, we advise you to visit the NHBC website at www.nhbc.co.uk/homeowners and take a look at the 'Welcome to NHBC warranty and insurance' brochure.

Bellway London

OUR PORTFOLIO

BELLWAY LONDON HAS BEEN DELIVERING HOMES OF UNRIVALLED QUALITY IN LONDON FOR OVER 75 YEARS. WE HAVE BUILT COMMUNITIES, SHAPED SKYLINES AND CONTRIBUTED TO INFRASTRUCTURE UPGRADES TO HELP BUILD A GREATER LONDON






- 1, 2 and 3 bedroom
- apartments & penthouses
- Podium gardens
- 24 hour concierge
- Private residents' gym
- Meeting suite
- Media room
- Secure car parking • Opposite the new US Embassy
- Walking distance to new Nine Elms Zone 1 station
- Completed in 2020



- 1, 2 and 3 bedroom waterside apartments
- Residents' gym
- Concierge
- Landscaped podium and roof gardens
- Walking distance to Westferry DLR
- Completed in 2020

COMPLETED DEVELOPMENTS



- 1, 2 and 3 bedroom apartments
- Concierge
- Fitness centre
- Communal gardens and play areas
- Part of the regeneration of Stratford
- Walking distance of Pudding Mill Lane DLR
- First phase completed in 2019



- 1, 2 and 3 bedroom apartments with panoramic views of Canary Wharf
- Concierge
- Parking
- Commercial space
- Walking distance to Crossharbour DLR
- Completed in 2018



SHARMIN & GERGO

SHARMIN AND GERGO RECENTLY FOUND THEIR DREAM TWO-BEDROOM APARTMENT AT BELLWAY LONDON'S NEARBY BECKTON PARKSIDE DEVELOPMENT.



"It was only when we looked around Beckton Parkside that we were sure of what we wanted it ticked all the boxes. There was also something about owning a new-build home that was really attractive to us," says Sharmin.

"We are really looking forward to the summer when the weather gets a bit better, so we can take full advantage of the garden and meet more of our neighbours."

Describing how their lives have changed since moving in, Sharmin said: "I think the main thing is how happy we are. Having our own space was a really big thing for us and we feel much more content now that we have achieved it.

"The customer service we received was amazing. I have already recommended Bellway to my friends and family who are also looking to purchase their first property soon."



Bellway London has been awarded five-star status by the Home Builders Federation (HBF), confirming the developer's place among the country's elite housebuilders. More than nine out of ten customers said they would recommend Bellway London to a friend.

The award is the highest accolade a new homes developer can receive. HBF ratings are based on feedback from customers in the weeks after they move into their new home. Only a small handful of housebuilders achieved five-star status this year.



NHBC

\star AWARDED HIGHEST RATING BY HBF

9/10 WOULD RECOMMEND US TO A FRIEND







Bellway Homes Limited (Thames Gateway Division), Bellway House, Anchor Boulevard, Crossways Business Park, Dartford, Kent DA2 6QH

Telephone: 01322 950 061 | www.bellwaylondon.co.uk | 🙆 @bellwaylondon | 🚯 bellwaylondon

Please note that while every effort has been taken to ensure the accuracy of the information provided within this brochure, particulars regarding local amenities and their proximity should be considered as general guidance only. Computer generated images are shown for illustrative purposes only. The identification of schools and other educational establishments is intended to demonstrate the relationship to the development only and does not represent a guarantee of eligibility or admission. Journey times are representative of journeys made by car unless stated otherwise and may vary according to travel conditions and time of day. Sources: Google, The AA, National Rail and Transport for London. The particulars in this brochure are for illustration only. We operate a policy of continuous improvement and individual features such as kitchen and bathroom layouts, doors, windows, garages and elevational treatments may vary from time to time. Consequently, these particulars should be treated as general guidance only and do not constitute a contract, part of a contract or a warranty. All maps are for illustrative purposes only and not to scale. 00059-03/02/23.

Bellway London